Housekeeping

This event is being recorded; Event will be available On Demand after the event at the main training page

https://clu-in.org/conf/itrc/Microplastics/

- If you have technical difficulties, please use the Q&A Pod to request technical support
- Need confirmation of your participation today?
 - Fill out the online feedback form and check box for confirmation email and certificate



Copyright 2020 Interstate Technology & Regulatory Council, 1250 H Street, NW Suite 850 | Washington, DC 20005

ITRC – Shaping the Future of Regulatory Acceptance





▶ Network - All 50 states, PR, DC







EPA

DOE

- ITRC Industry Affiliates Program
- Academia
- Community Stakeholders

Disclaimer

- https://edm-1.itrcweb.org/aboutitrc/#disclaimer
- Partially funded by the US government

Itroweb

- ITRC nor US government warranty material
- ► ITRC nor US government endorse specific products
- ▶ ITRC materials available for your use see <u>usage policy</u>











www.itrcweb.org/

Welcome!

Microplastics (MP-1) ITRC Guidance Document





Valerie Hanley, Ph.D. California Department of Toxic Substances Control Valerie.Hanley@dtsc.ca.gov

Sponsored by: Interstate Technology and Regulatory Council (<u>www.itrcweb.org</u>) Hosted by: US EPA Clean Up Information Network (<u>www.cluin.org</u>)

https://mp-1.itrcweb.org/



Meet the ITRC Trainers



Dicle Yardimci, Ph.D. California Department of Toxic Substances Control Dicle.yardimci@dtsc.ca.gov



Valerie Hanley, Ph.D. California Department of Toxic Substances Control Valerie.Hanley@dtsc.ca.gov



Yasemin Kunukcu, Ph.D., P.E. WSP. Yasemin.Kunukcu@wsp.com



Judd Mahan Tetra Tech Judd.mahan@tetratech.com



Nizanna Bathersfield US EPA Bathersfield.Nizanna@epa.gov



Todd Miller Kennedy/Jenks Consultants ToddMiller@kennedyjenks.com



Alia Enright, PE TRC aenright@trccompanies.com



Alex MacDonald Retired alexmacd836@gmail.com



Today's Training Road Map






Microplastics Guidance Document

Overarching Goal:

The guidance will provide an understanding of microplastics and the state of the applied science without having to go to the scientific literature.



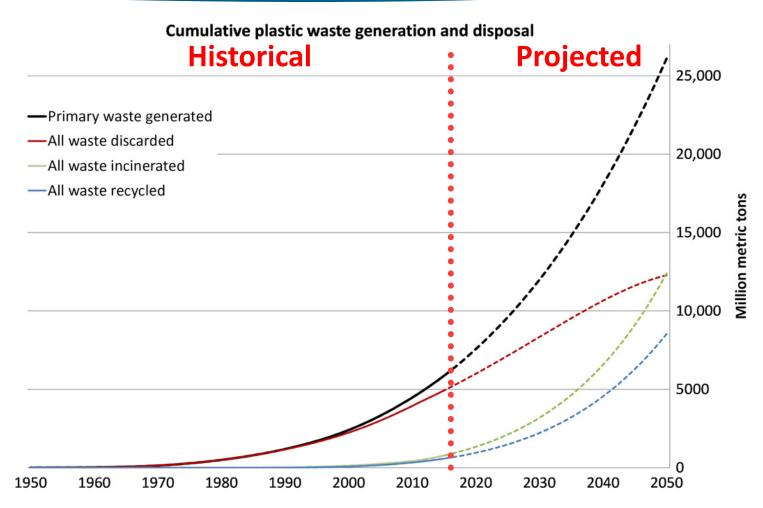


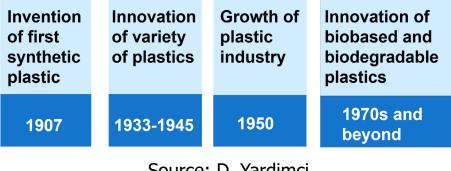
Topics Covered

- Introduction to Microplastics and their Sources
- Environmental Distribution, Fate & Transport
- Sampling and Analysis Techniques
- Human Health and Ecological Effects
- Current Regulations
- Mitigation and Abatement



Global Plastic Production





Source: D. Yardimci Data sourced from https://www.plasticsindustry.org/history-plastics

Source: Geyer et al. (2017). Science Advances. [Open Access]



Global Plastic Waste

The pathway by which plastic enters the world's oceans Our World in Data

Estimates of global plastics entering the oceans from land-based sources in 2010 based on the pathway from primary production through to marine plastic inputs.

Global primary plastic production: 270 million tonnes per year

Global plastic waste: 275 million tonnes per year It can exceed primary production in a given year since it can incorporate production from previous years.

Coastal plastic waste: 99.5 million tonnes per

This is the total of plastic waste generated by all populations within 50 kilometres of a coastline (therefore at risk of entering the ocean).

Mismanaged coastal plastic waste: 31.9 million tonnes per year

This is the annual sum of inadequately managed and littered plastic waste from coastal populations. Inadequately managed waste is that which is stored in open or insecure landfills (and therefore at risk of leakage or loss).

> Plastic inputs to the oceans: 8 million tonnes per year

2 billion people living within 50km of coastline

Plastic in surface waters: 10,000s to 100,000s tonnes There is a wide range of estimates of the quantity of plastics in surface waters. It remains unclear where the majority of plastic inputs end up — a large quantity might accumulate at greater depths or on the seatloor.



Source: OurWorldData, CC-BY-SA



Why Do We Care About Microplastics?

- Ubiquitous in the environment
- Accumulate and persist long time in the environment
- Contain harmful chemical contaminants and additives
- Consumed by humans and other organisms
- Cause adverse health impacts on humans and other organisms



Source Top: Flickr, Global Water Forum Source Bottom: Oregon State University, : <u>CC-BY-SA-2.0</u>



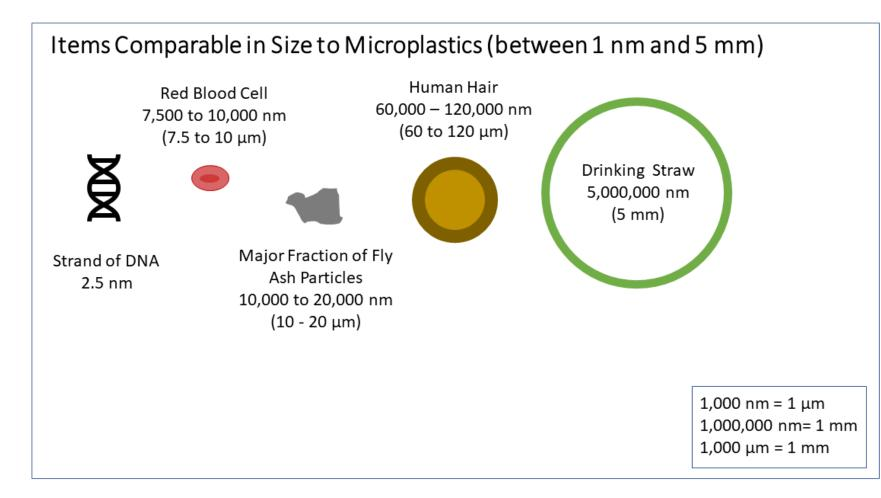
Microplastics Definition

Particles that are *greater than 1 nanometer (nm)* and *less than 5 millimeters (mm)* in their longest dimension and comprised of solid polymeric materials to which chemical additives or other substances may have been added.

Polymers that are derived in nature that have not been chemically modified (other than by hydrolysis) are excluded



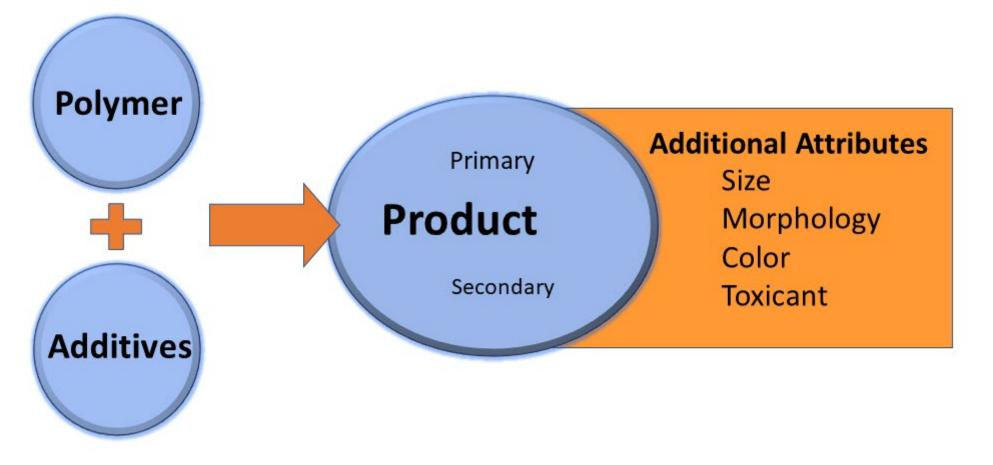
Microplastic Size



ITRC MP Figure 1-2 Source: V. Hanley



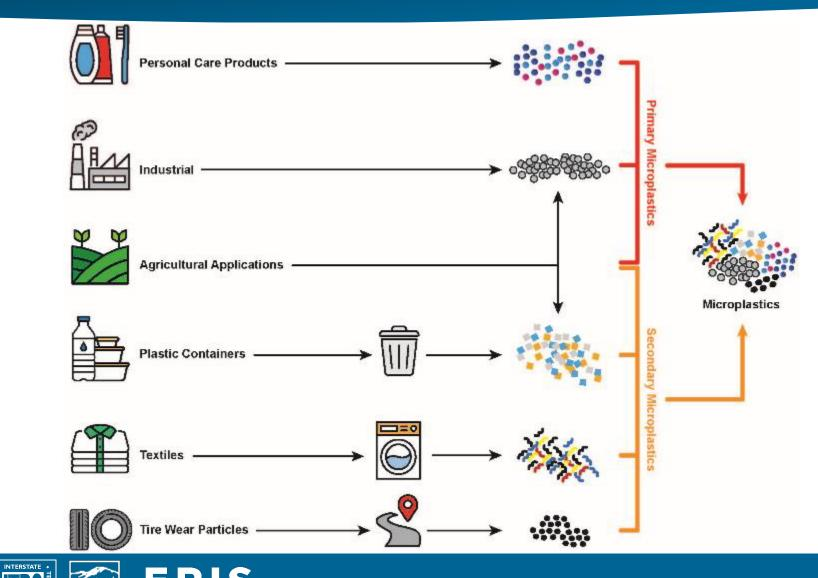
Variety of Microplastics



Source: C. Baysinger



Primary vs. Secondary Microplastics



ENVIRONMENTAL R

PREGULATORY

ITRC MP Figure 2-1 Source: J. McDonald

Primary Microplastics

Intentionally manufactured for specific applications or products

microbeads in personal care products



Source: S. Ehardt / CC0-1.0


pre-production pellets (nurdles)



Source: gentlemanrook / CC-BY-2.0



Case Study: Appendix A.4: Nurdles Along the Gulf Coast



Highlights how citizen science can play a significant role in understanding and evaluating emerging contaminants, as well as drive litigation, which can ultimately impact policy

ITRC MP Figure A.4- 2 Source: Tunnell et al. 2020



Secondary Microplastics

Originate from larger plastics that fragment into smaller pieces



wear and tear of car tires





fragmentation of consumer products



fibers/filaments from synthetic textiles

Sources: S. Viinamäki/ CC-04, Streetwise Cycle /CC-04, B. Schumin/ CC-03, B. Spragg/CCO-1.0



Case Study: Appendix A.3: Impact of Disposable PPE and Single Use Plastic Items During the COVID-19 Pandemic



ITRC MP Figure A.3-1.

Source: C. Huang



Microplastic Shape

- Fragments
- Beads
- Pellets
- ► Foams
- ► Films
- Sheets
- ► Filaments
- ► Fibers



ITRC MP Figure 1-4 Source: Martindale et al, 2020



Microplastics Adsorb Harmful Chemicals

- Enhance sorption of heavy metals (e.g., lead, cadmium)
- Enhance sorption of persistent organic pollutants (POPs)
 - Polycyclic aromatic hydrocarbons (PAHs)
 - Polychlorinated biphenyls (PCBs)
 - Per- and polyfluoroalkyl substances (PFAs)
 - Organochlorine pesticides (dichlorodiphenyltrichloroethane, DDT)



Factors Enhance Chemical Adsorption Capacity of Microplastics

- High hydrophobicity
- ► High surface area to volume ratio
 - Smaller size
 - Rougher shapes
 - Weathered and aged

- Polymer type
 - Low-density plastics (PE, PP) > High-density plastics (PET, PVC)
 - Rubbery plastics (PE, PP) > Glassy plastics (PET, PVC)



Microplastics as Vectors

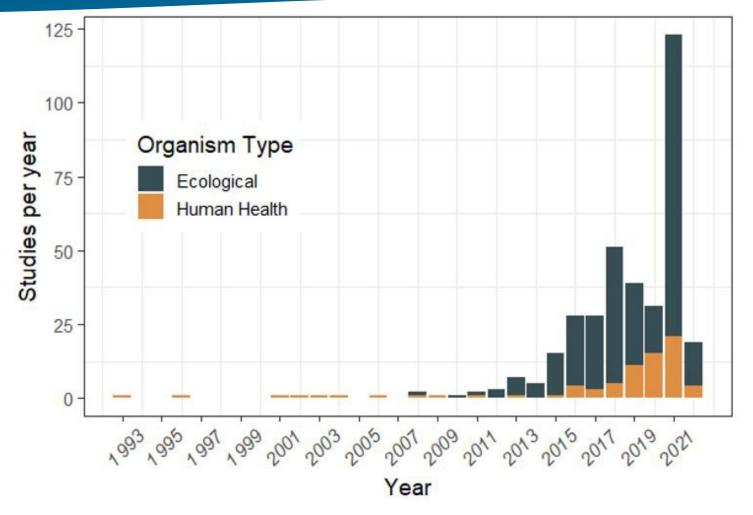
- Allow formation of biofilms -> vector for bacterial pathogens
- Spread of antibiotic-resistant bacteria (ARB)
- Long-distance transport of chemical contaminants
- Source of contaminants in aquatic environments, sediments, and biota

More studies needed to understand vector effects of microplastics



Evolving State of Science of Microplastics

- Emerging contaminant of concern
- Rapidly evolving state of science
- Increase in number of microplastics toxicity studies



Source: S. Coffin 2021 (unpublished, used with permission)



Today's Training Road Map

Introduction to Microplastics Introduce the Interactive Case Study **Environmental Distribution, Fate & Transport** Sampling & Analysis **Q&A** Session Human Health and Ecological Effects **Regulatory Context** Mitigation and Abatement Wrap-up Slides **Q&A** Session



Interactive Case Study - Objectives



Source: A. MacDonald

- Start with hypothetical environment
- ► Identify sources, pathways, receptors
- Develop recommendations for

investigation and evaluation



Case Study – Step 1 – MP Sources



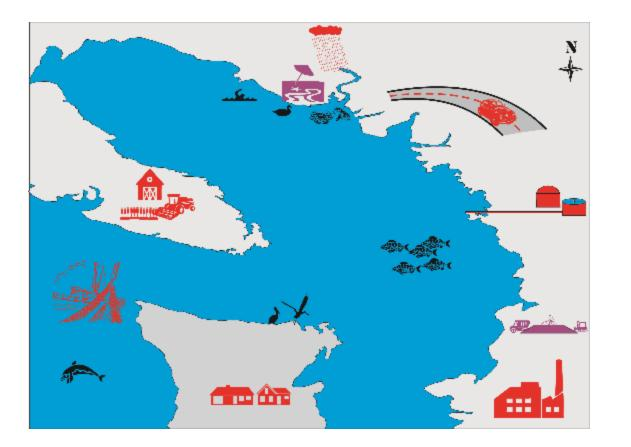
► Identify the MP Sources:

Please use the chat function to type in

your answers



Case Study – Step 1 - MP Sources

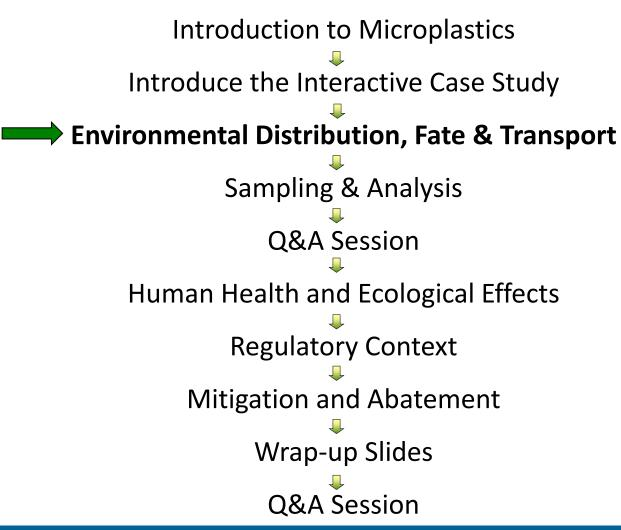


Possible MP Sources

- Roadway
- Waste treatment plant
- Farm biosolids
- Housing
- Factory
- Fishing Boat
- Landfill
- Car Tires
- Beach Use



Today's Training Road Map





Conceptual Site Model (CSM)

Multifunctional Tool

- Overview Information
- Document Navigation



Source: J. McDonald



CSM: Point Sources





CSM: Non-Point Sources

Microplastics can be transported through the atmosphere and deposited far away from the source

> (Macro)Plastic trash washes into the ocean, then breaks down into smaller and smaller pieces, eventually becoming microplastics

Microplastics generated through typical tire wear and breakdown of roadway materials




Microplastics may be present in household products such as toothpaste or facial cleaners. Microplastics can be generated through household activities such as laundering of clothing

Microplastics may be present in agricultural lands due to direct application of fertilizer pellets, biosolids from wastewater treatment plants, or due to breakdown of plastic sheeting



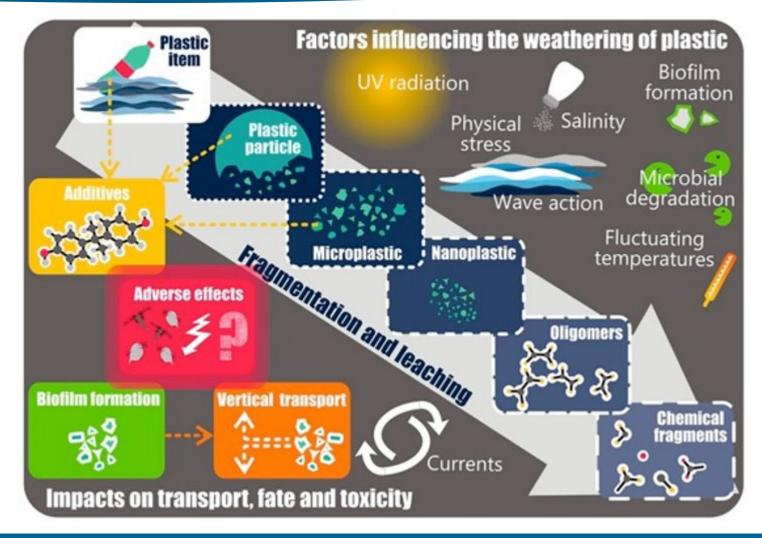
Case Study: Appendix A.5: Tire Wear Particles and Coho Salmon



Source: Bureau of Land Management



How Microplastics are Generated





Jahnke et al. (2017). Environmental Science & Technology Letters. [CC-BY]

Environmental Distribution – MP in the Fluvial Environment



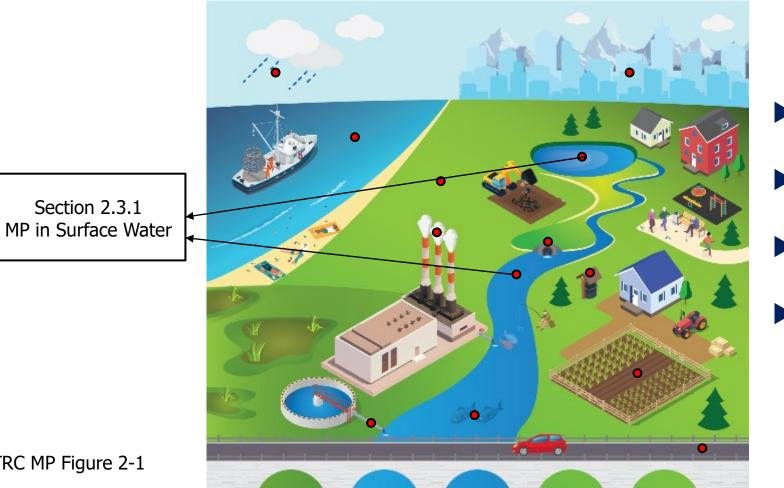
ITRC MP Figure 2-3, Source: J. McDonald and T. Miller



- Prevalent at surface, throughout water column, and in sediments
- MP sinks lakes and inland areas of decreased flow velocity
- ► Two-way transport affects distribution water ↔ land ↔ air



Environmental Distribution – Surface Water

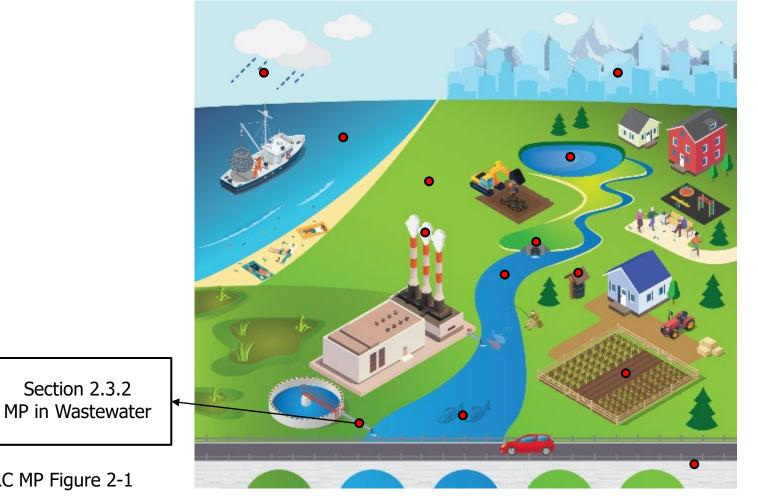


- ▶ Rivers, Lakes, and Streams
- Stormwater
- Bays and Estuaries
- ► WWTP as sources

ITRC MP Figure 2-1



Environmental Distribution – Wastewater

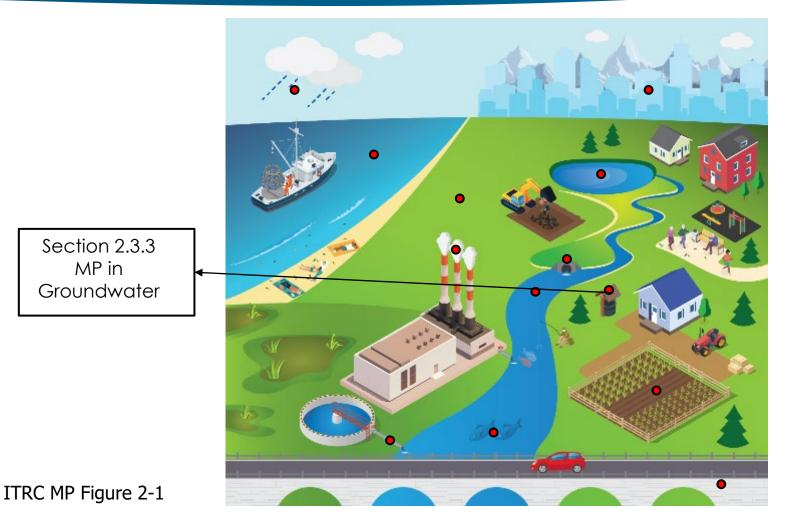


- Industrial and domestic product sources for MP entering WWTPs
- WWTP processes remove MP—no standard treatments or analysis methods
- Biosolid products, re-release by land application and landfilling
- MP in wastewater effluent predominantly smaller then 0.5 mm

ITRC MP Figure 2-1



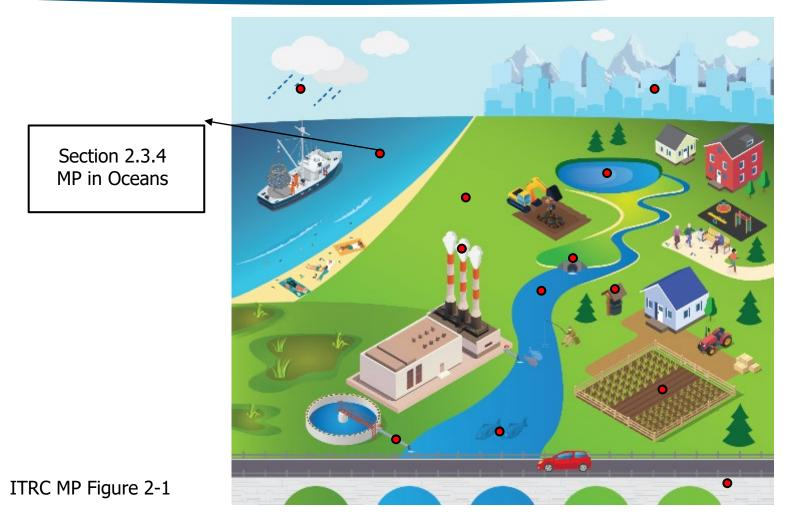
Environmental Distribution – Groundwater



- Limited studies indicate lower prevalence of MP than other water types
- Current sampling obstacles due to plastic monitoring well construction
- Movement affected by particle size, density, soil moisture, pH, salinity, and ionic strength – aided by preferential pathways
- Reported presence in Illinois (US), as well as Germany, and South Africa – shallow and deep groundwater
- Higher concentrations near WWTP, landfills, and agricultural sites



Environmental Distribution – Oceans



- Enter from estuaries, rivers, outfalls, and the atmosphere – move at surface by currents towards central, slower moving oceanic gyres
- Denser MP sink, then distributed by subsurface currents – reported from all ocean depths – highest concentrations at depths 200 m to 600 m
- Transport of floating debris ocean currents, convergence zones, Stokes drift, tides, wind force, Langmuir circulation, ice formation and melt, drift, etc.
- Vertical transport Factors include degradation/aggregation, biofouling; positive, negative, neutral buoyancy

Environmental Distribution – Soils

Section 2.4 MP in Soils

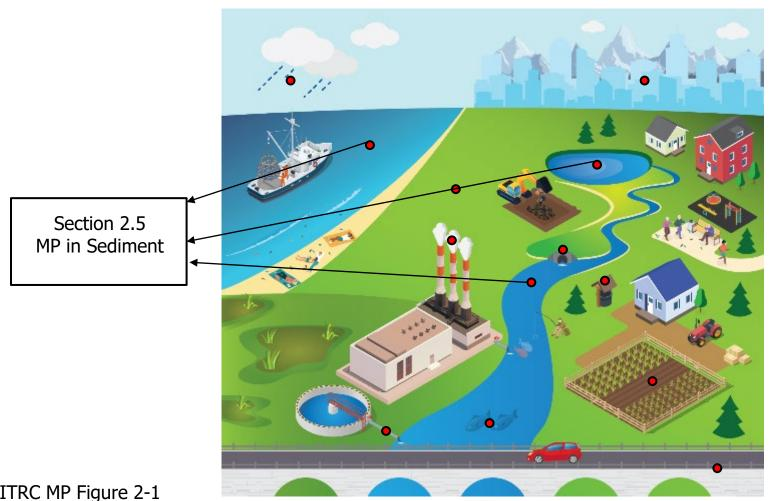


- Likely to be long term sinks for MP since most plastics are used and disposed of on land.
- High MP abundance Lands close to busy roads, waste management and agricultural areas, and home gardens
 - Other factors soil type and management, plastic size and density, and precipitation
- Potential to alter soil properties such as bulk density and water retention capacity – vary with type, fibers have distinctly negative impact compared to foams, films, or particles

ITRC MP Figure 2-1



Environmental Distribution-Sediment

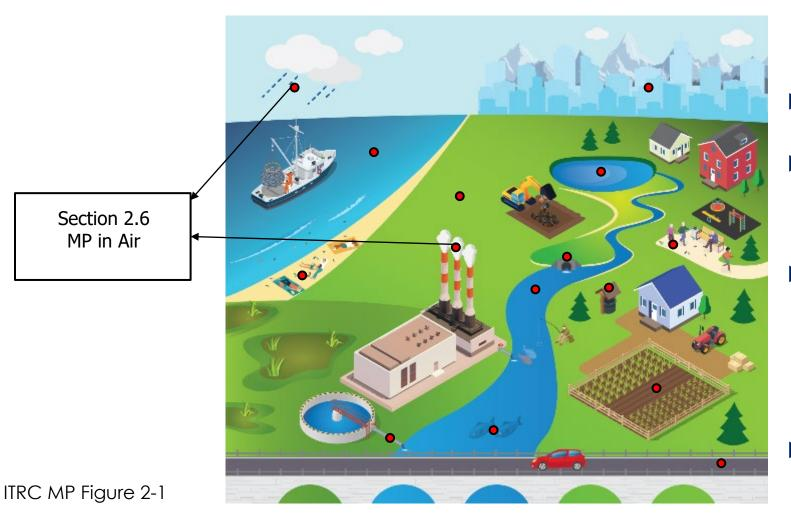


- Suspended MP settle from the water column to combine with sediments found in marine and freshwater, flowing and non-flowing systems
- Fibers and fragments common higher density MP more likely to settle, abundance decreases with sediment depth
- Research shows sediments higher in total organic carbon (TOC) tend to have more MP
- Residence time in river headwaters is high especially in low flow conditions – rivérs are a key pathway of transport to other areas
- Resuspension and redistribution from sediment is a key process

ITRC MP Figure 2-1



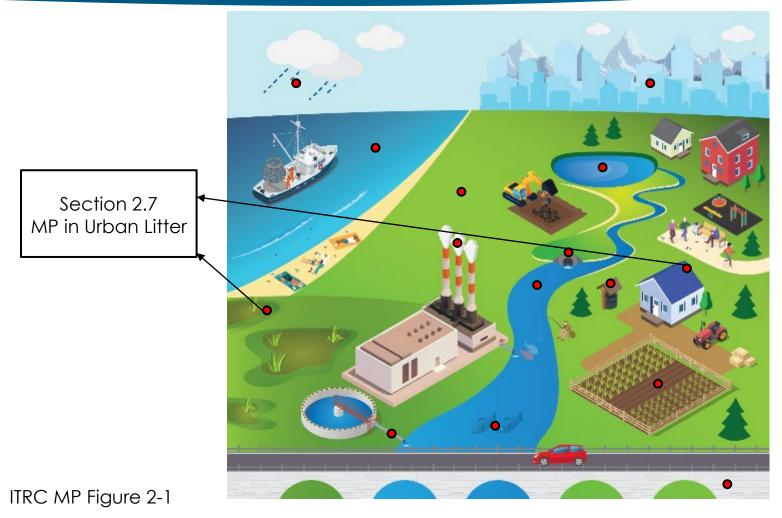
Environmental Distribution – Air



- Increased occurrence and transport of MP in densely populated areas – denser human populations and activities, industrialization
- Atmospheric deposition precipitation events; rain and snow
- Emergent component of air pollution due to inhalation and combination with other pollutants (e.g., mercury, PAHs)
- Transport wind speed, up/down drafts, convection lift, and turbulence
 - Also affects distribution of plastic pollution in terrestrial and marine environments, potential for longdistance transport
- Small MP sizes, various shapes; fibers, fragments, and films

41

Environmental Distribution – Urban Litter



- Macroplastic litter breaks down to MP
- Plastic portion of litter can vary dramatically – San Francisco Bay area stormwater study showed plastic items were 2.2% to 15.1% of litter by volume, whereas a Mississippi River basin study showed plastic accounted for 74% of litter
- Storm events play important role Los Angeles River study showed MP increased 7-fold at the coast near Long Beach after a storm
- A Great Lakes area study showed fragments, films, foams, and pellets, all found in urban watersheds at higher concentrations as result of rainfall or snowmelt events

42

Environmental Distribution – Biota

Section 2.8 MP in Biota



- MP found in plants, invertebrates, birds, mammals, and fish
- MP are being ingested
- Plants studies show uptake by crop plants through roots and transported to shoots
- Marine biota Filter feeders at greater risk due to suspension feeding

ITRC MP Figure 2-1



Environmental Distribution-Summary



Section 2.3: Fluvial Environment

- Surface water
- Wastewater
- Groundwater
- Oceans
- Section 2.4: Soils
- Section 2.5: Sediments
- Section 2.6: Air
- Section 2.7: Urban Litter
- Section 2.8: Biota

ITRC MP Figure 2-1



Case Study – Step 2 – MP Transport Pathways and Media



► Identify the possibly MP-impacted media:

Please use the chat function to type in

your answers



Case Study – Step 2 – MP Transport Pathways and Media

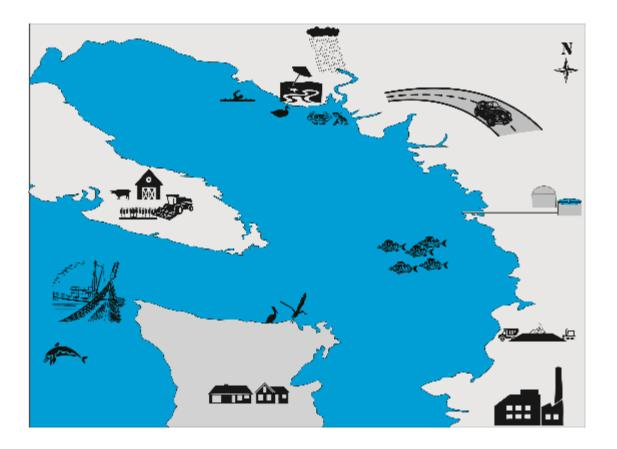


Possible MP-impacted media

- Ambient air
- Subsurface Soils
- Surface soils
- Surface water
- Groundwater
- Beach sand
- Crops/Produce



Case Study – Step 2 – MP Transport Pathways and Media

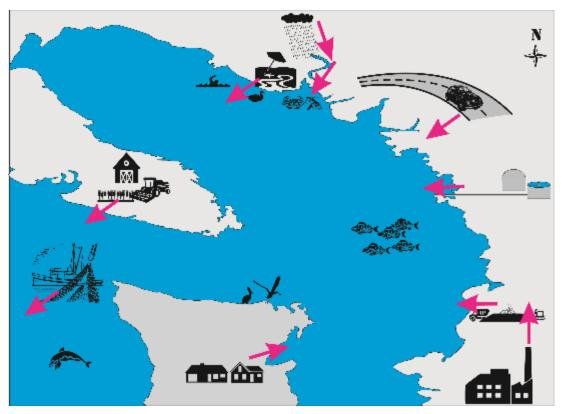


Identify the possibly MP-Transport Pathways:

Please use the chat function to type in your answers



Case Study – Step 2 - MP Transport Pathways and Media



Possible MP transport pathways

- Urban runoff
- Rainfall
- Stormwater discharge
- Factory stack emissions
- Wind-blown wastes
- Wastewater discharge
- Agricultural soil disturbance



Today's Training Road Map





Overview – Sampling & Analysis

- Considerations for selecting appropriate methods
- ► ITRC tools to help choose appropriate methods
 - Sampling = Sample Collection Tool
 - Analysis = Table 4-2. Characterization Techniques Summary
- Standard/adopted methods
- Minimizing sample contamination



CSM – Sampling & Analysis

Air Section 3.4.3 sample collection Section 3.6.3 sample preparation

Soil Section 3.4.2.1-sample collection Section 3.6.2 sample preparation

ITRC MP Figure 3-1



Surface Water - Freshwater Section 3.4.1.2.1-sample collection Section 3.6.1.2-sample preparation Section 3.4.2.2-sample collection Section 3.6.2-sample preparation



Selecting Appropriate Methods

What are your data quality objectives?

- sample media
- particle size
- minimum detectable amount
- data needed (size, shape, polymer, units, etc.)
- equipment/cost available



Sample Collection Tool



Select Sampling Methods

ASTM D8332-20 (July 2020)

- Drinking water, surface waters, wastewater influent and effluent (secondary and tertiary), and marine waters
- Pump or existing sample tap + series of sieves
- Large volume (400 1,400 gallons)

California Water Boards

- Drinking Water
- In-line sieve filtration (e.g. Yuan et al. 2022, Chemosphere)
- Large volume (1,000 L)



Analytical Methods

Description	Analysis Time/ Sample	Size Detection Limit	Measurement Preparation	Identifies Polymer Types	Detects Additives /Surface Chemicals	Detects Particles or Mass
Visual Methods						
NE Naked eye	Hours	1 mm	None	No	No	Particle
SM Stereo microscopy	Hours	100 µm	On filter	No	No	Particles
FM Fluorescence microscopy	Hours	50 µm (Possibly smaller based on objective lens used)	On filter	No	No	Particles
SEM Scanning electron microscopy	Hours	0.001 µm	On filter	Yes	No	Particles
Spectroscopic Methods						1
FPA-FTIR Focal plane array-Fourier transform infrared spectroscopy (in	Hours	20 µm	On special filter	Yes	No	Particles

Excerpt From ITRC MP Table 3-1. Characterization Techniques Summary



Analytical Methods - California

ITRC MP Table 3-1. Characterization Techniques Summary Excerpt

Description	Analysis Time/ Sample	Size Detection Limit	Measurement Preparation	Identifies Polymer Types	Detects Additives /Surface Chemicals	Detects Particles or Mass
FTIR Fourier transform infrared spectroscopy (in transmission mode)	Days	20 µm	On special filter	Yes	No	Particles
LIDR Laser direct infrared spectroscopy	Minutes particles/ hour	20 µm	Special microscope slide	Yes	No	Particles
NIR, vizNIR Near infrared spectroscopy, visible-near infrared spectroscopy	Hours	Unspecified	On filter	Yes	Surface Chemicals only	Particles
Raman Spectroscopy	Days	1 μm (Theoretically but challenging to achieve)	Extraction and placed on filter	All polymers	Yes	Particles

Recently, the California State Water Resources Control Board adopted FTIR and Raman methods for MP identification in drinking water samples.

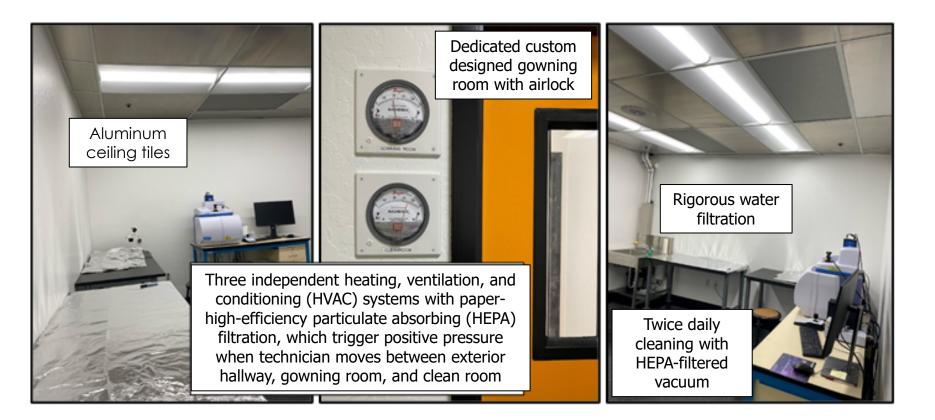


Keep it "Clean"

- Minimize contamination
 - Eliminate or limit plastic products used for sampling/processing
 - Set up a clean laboratory
- Account for contamination
 - Collect air & procedural blanks to measure contamination introduced during processing



Example Laboratory Considerations



ITRC MP- Figure 3-2 Source: A. Enright Photos: Eurofins




Summary – Sampling & Analysis

- Standardized sampling methods available for water
- FTIR & Raman analytical methods adopted for drinking water in CA
- ► For other media/scenarios, use ITRC tools to select methods
- Minimize & account for contamination

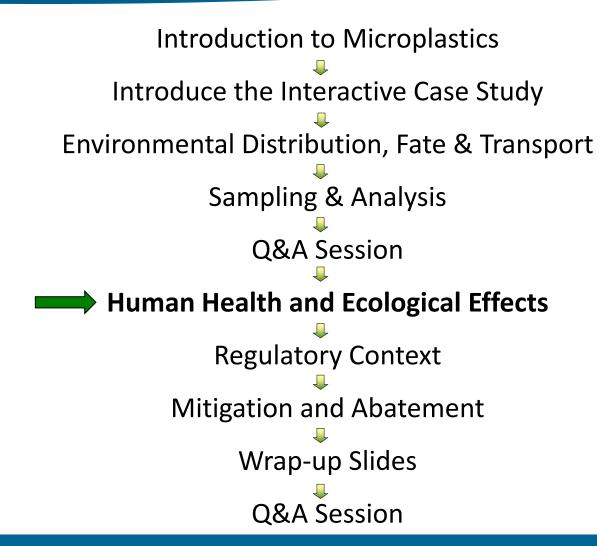


Question and Answer Break





Today's Training Road Map





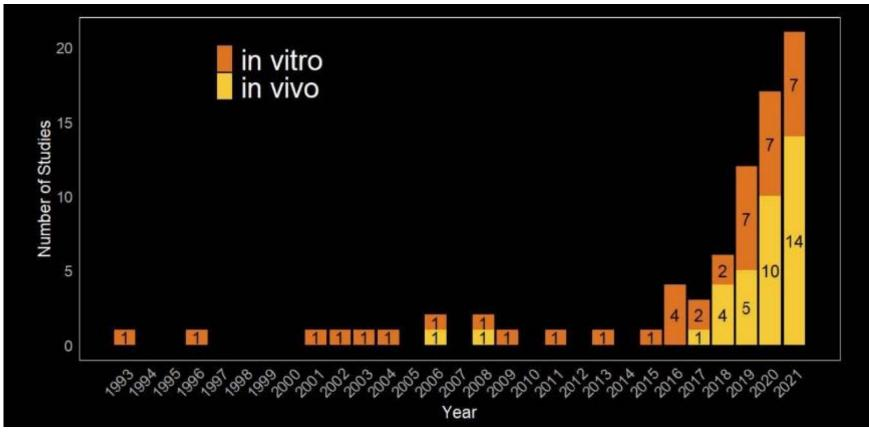


Human Health

- Exposure
- Effects
- Uncertainties
- Ecological Receptors
 - Effects
 - Toxicity tools
 - Interpretation



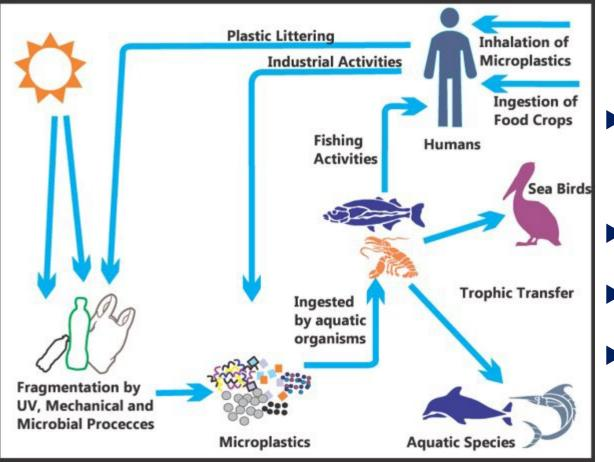
Increase in number of microplastics toxicity studies



ITRC MP Figure 1-4, Source: Coffin (2022)



Human Health – Exposures



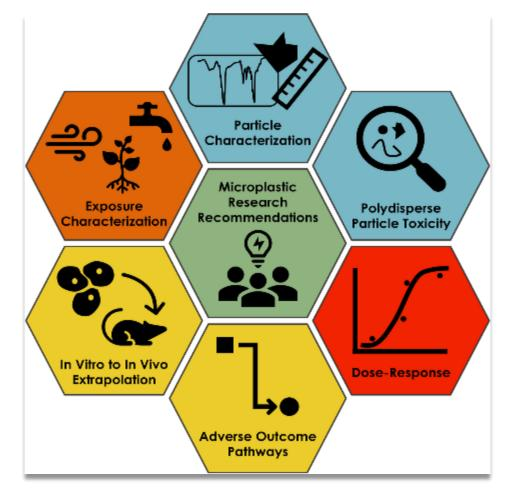
ITRC MP Figure 4-2 Source: A. MacDonald



- Multiple media and pathways for human exposure to MP
- Plastics and associated chemicals (MP focus)
- Exposure varies by region and population
- Current estimates: inhalation > dietary
 ingestion > incidental ingestion > dermal

Challenges in Toxicity Research

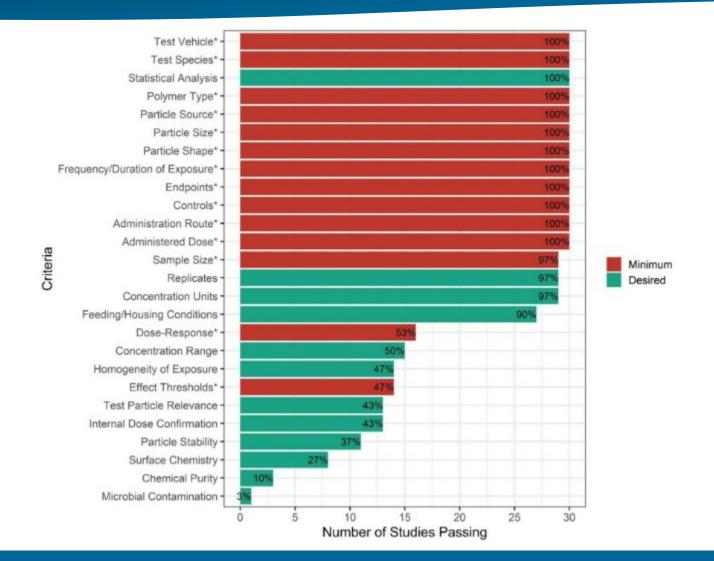
- Numerous non-human mammalian studies available but usability varies
- Uncertainties due to study design, exposure concentration, data quality, reporting, data gaps
- ► Exposure ≠ Adverse health effect



Source: Thornton Hampton et al. 2022



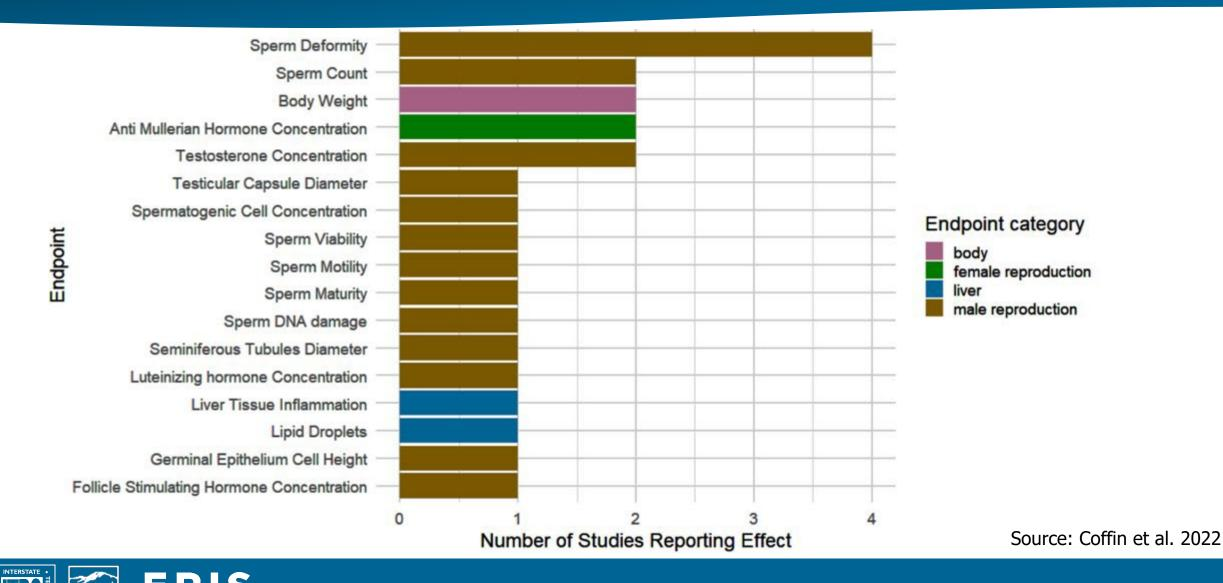
Human Health – Test Quality Criteria



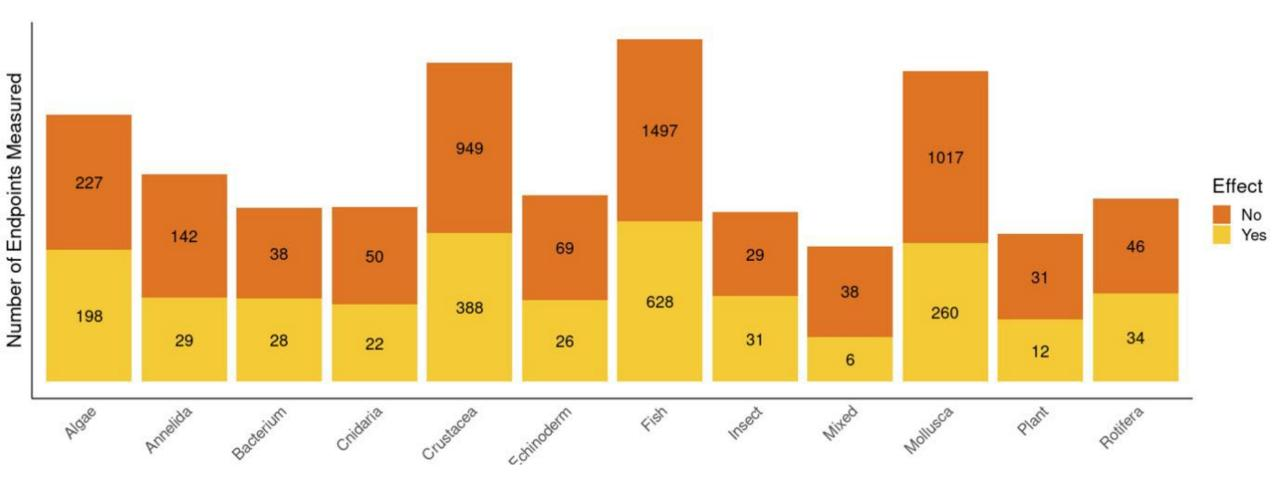


Reliable Human Toxicity Endpoints

REGULATORY



Microplastics Studies By Ecological Group

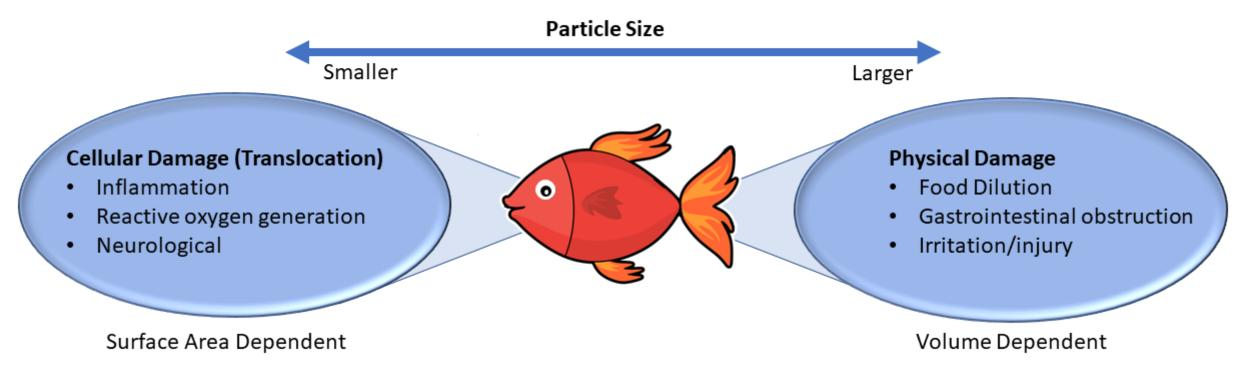


ENVIRONMENTAL RESEARCH

REGULATORY

Based on >170 studies in the Toxicity of Microplastics Explorer (2021). Sccwrp.shinyapps.io/aq_mp_tox_shiny

Factors Affecting Aquatic Toxicity



ITRC MP Figure 4-3 Source: Microplastics Team, created using concepts described in Mehinto et al. (2022)



Influencing Factors

Cellular Damage

- ► Size ranges matter
- ► Particles <83 µm have ability to translocate
 - Fibers are the most commonly found microplastic but are understudied with regards to tissue translocation

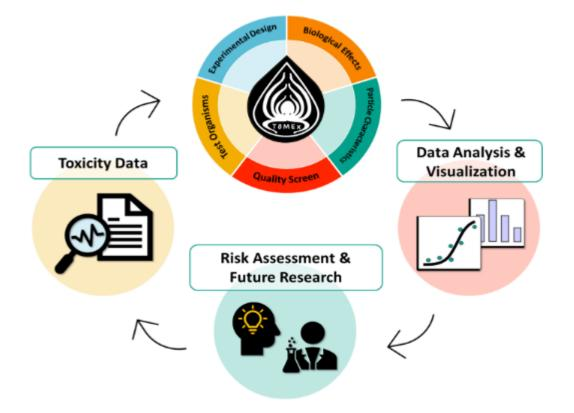
Nutritional Deficiencies

- Microplastics mistaken as food
 can cause nutritional deficiencies
 due to food dilution
- Preferential consumption of particles by size, shape, color

Source: Mehinto et al. 2022



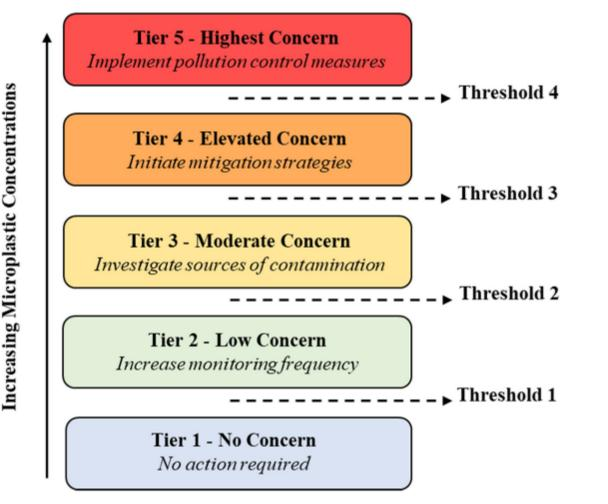
Toxicity Microplastics Explorer (ToMEx) Application



ITRC MP Figure 4-4 Source: Thornton Hampton et al. 2022 https://microplastics.sccwrp.org/

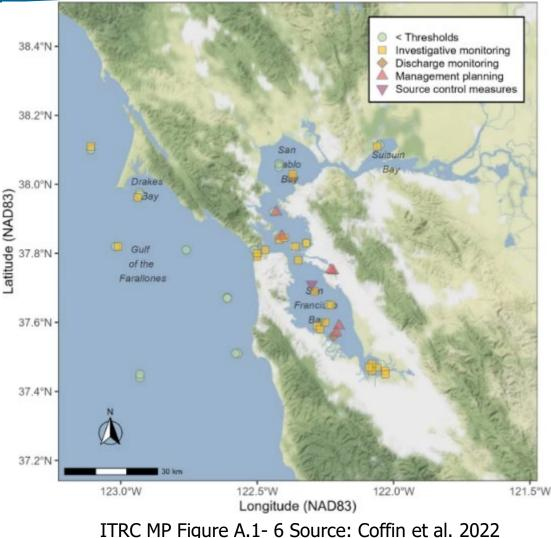


Application of Aquatic Risk Threshold to San Francisco Bay, California



ITRC MP Figure A.1- 5 Source: Mehinto et al. 2022





Case Study: Appendix A.2: Consequences of Microplastics on Various Ecological Endpoints in the Chesapeake Bay



ITRC MP Figure A.2-2 Source: NOAA



ITRC MP Figure A.2-1 Source: NASA/USGS Landsat 5





ITRC MP Figure A.2-3 Source: US Fish and Wildlife Service

Health Effects Summary

- Physical, Chemical, Biological Hazards
- Exposure characterization highly uncertain
- Adverse outcome pathways needed
- Particle size and shape strongly influence toxicity

We still have a lot more to learn



Case Study – Step 3 – MP Receptors



Identify the possible receptors (human and ecological):

Please use the chat function to type in your answers



Case Study – Step 3 – MP Receptors



Possible Human and Ecological Receptors

- Beach user
- Bay swimmer
- Agricultural worker
- Factory worker
- Urban residents
- Local anglers
- Produce/crop consumers

- Fish
- Aquatic birds
- Aquatic mammals
- Vegetation
- Cattle/herbivores
- Soil invertebrates



Case Study – Step 4 – Next Steps



- Conceptual Site Model Development
- Develop Sampling and Analysis Plan



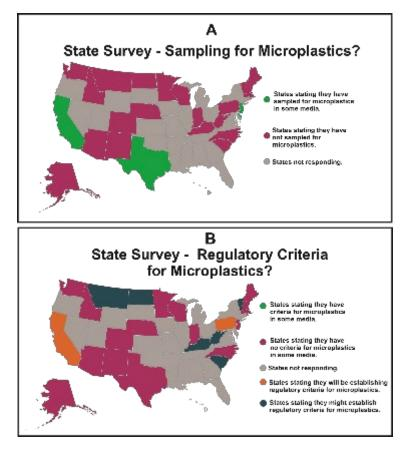
Today's Training Road Map





Survey of State Regulatory Efforts

- Survey sent to states through ITRC points of contact (June 2021)
- ► Key Results Responses received from 25 states
 - California, Texas, and New Jersey have sampled for microplastics
 - No states had regulatory criteria and only two states, California and Pennsylvania, are looking at establishing criteria
 - Six states stated that they may establish regulatory criteria



ITRC MP Figure 5-1



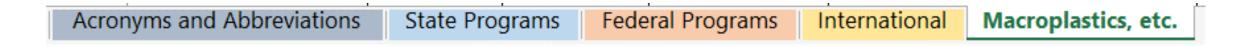
Regulatory Efforts - Examples

- Most states have focused on plastics in general
- Common efforts recycling mandates; phase-out of plastic single-use bags, restaurant utensils and food packaging (primarily carry-out)
- Some states have banned local implementation of these types of restrictions



Appendix C: Regulatory Context Tables

- Summary of statutes and regulations
- ► Tables for:
 - State
 - Federal
 - International Regulations
 - Macroplastics





State Regulatory Context

3	State	Legislation or Executive 	Program other than Column B	Agency	Program Area	Description	Date Added to the table	Weblinks
		Senate Bill No. 1502, Public				Bans the use, sale, import or manufacture of synthetic microbeads for personal care		https://www.cga.ct.gov/2015/act/pa/pdf/2015PA-00005-
19	Connecticut	Act 15-5 Sec. 5 (2015)		State Legislature	Consumer Products	products in the State of Connecticut	7/6/2021	R00SB-01502SS1-PA.pdf
						Establishes a working group of representatives from both the retail and apparel industry		
	Substitute House Bill No.				and the environmental community to focus on synthetic microfiber pollution. This			
		5360, Public Act 18-181 Sec.				working group is meeting to develop consumer awareness and education programs in		https://www.cga.ct.gov/2018/ACT/pa/pdf/2018PA-
20	Connecticut	6 (2018)		State Legislature	Consumer Products	order to present information regarding synthetic microfibers in clothing to the public.	7/6/2021	00181-R00HB-05360-PA.pdf
	← → … ↓	Acronyms and Abbreviations	State Progra	ms Federal Pro	grams Internationa	Macroplastics, etc. Sheet1 🕀 🕴 🖛		

Summarizes state statutes or regulations

Provides links for more information



International Regulatory Context

Provides information on statutes and regulations from a number of different countries

1	ITRC Microplastics	Team Material					
2	9/13/2022						
3	Location	Legislation or Executive Ord	Agency	Program Area 🚽	Description	Date Added to the table 👻	Weblinks
					Effective February 2020, the Act prohibites the manufacture		
			Irish Environmental		or sale of cosmetic and cleaning products containing		
42	Ireland	Microbeads Prohibition Act 2019	Protection Agency	Consumer Products	microbeads	12/3/2021	https://www.irishstatutebook.ie/eli/2019/act/52/enacted/en/html
		Bill to reduce use of			Urges voluntary action by companies to reduce plastic		
43	Japan	microplastics (2018)	House of Councillors	Consumer products	microbeads in cosmetics, facial cleansers and toothpastes	12/30/2021	https://www.nippon.com/en/news/yjj2018061500400/;
					Compendium of national and regional Strategies, Action		
	Latin American	Plastic litter and microplastics			Plans and Initiatives to monitor and manage plastic wastes		
44	countries	waste management	Varies by country	All plastics	and litter	9/14/2022	Marine_EN.pdf (unep.org)
		Roadmap for Sustainable Use of					
45	Sweden	Plastics	Swedish EPA	All plastics	General plan for plastics, including microplastics	12/3/2021	https://visita.se/app/uploads/2021/06/Fardplan-Hallbar-plastanvandning_eng.pdf
		Legislation to prevent the spread					https://www.loc.gov/item/global-legal-monitor/2020-01-31/sweden-parliament-votes-to-adopt-tax-
46	Sweden	of microplastics	Swedish Parliament	Tax	Tax on plastic bags, effective April 2020	12/3/2021	plastic-bags/
			Swedish Medical products		Ban on plastic microheads in cosmetic products, effective		https://www.kemi.se/en/rules-and-regulations/rules-annlicable-in-sweden-only/certain-swedish-re
	 Acro 	nyms and Abbreviations	State Programs Fede	eral Programs Inter	mational Macroplastics, etc. Sheet1 5 🗃): •	



International Actions: European Union





International Actions- UN Plastics Treaty

"Microplastics, mostly from tyres, pellets, textiles, and personal care products, can be addressed by reducing automotive mileage, redesigning tyres and behavioural change, improved design and production of garments, introducing filters on washing machines, improved production and value chains of plastic pellets and facilitating their safe transport, and banning the use of intentionally added microplastics to personal care products."





Case Study: Appendix A.1: California Approach for Microplastics

Senate Bill 1422: Adopt a definition of microplastics in drinking water

Adopt a standard methodology to test drinking water for microplastics

> Establish requirements for four years of testing and reporting microplastics in water

Senate Bill 1263: Adopt and Implement a Statewide Microplastics Strategy



Today's Training Road Map





Overview: Mitigation and Abatement







The Best Defense is Good Offense

Preventing MP from entering the environment

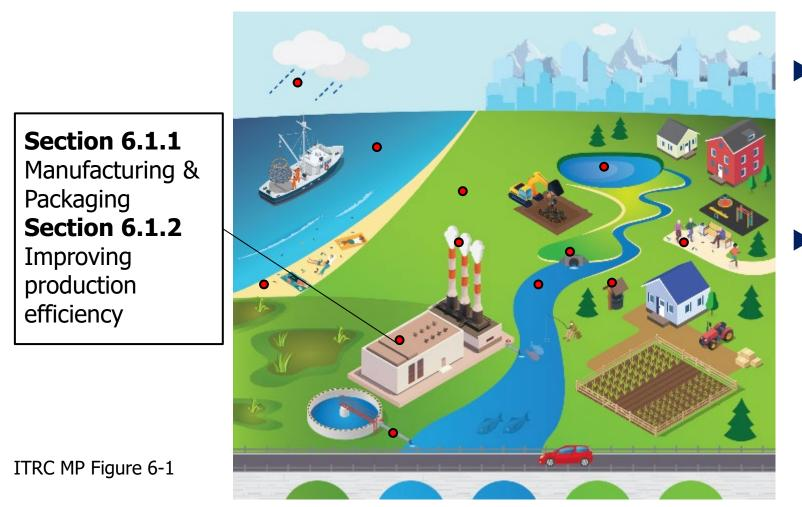
More studies necessary to achieve removal of MP in different media



ITRC MP Figure 6-3 Source: Adapted from USEPA.



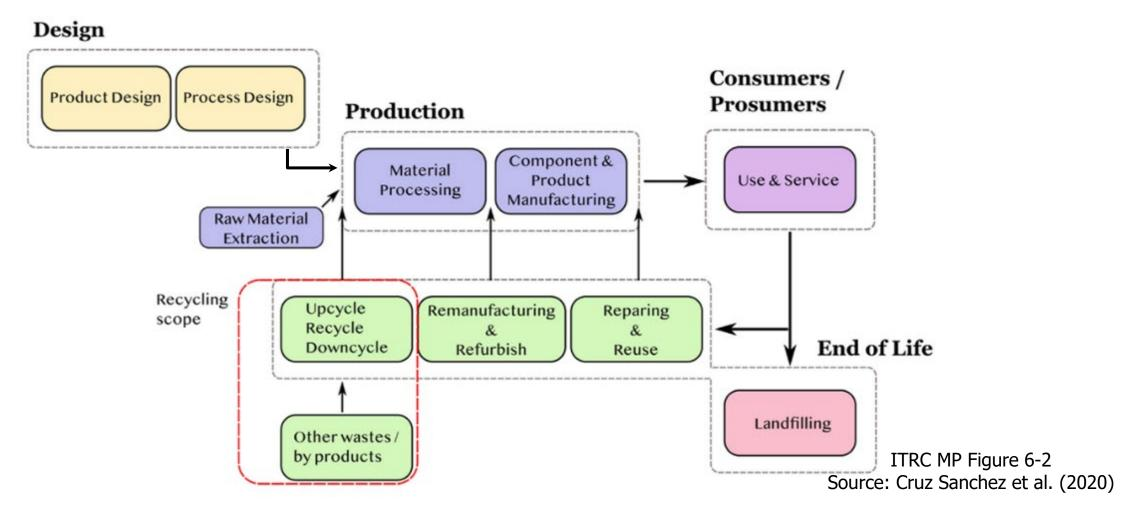
Mitigation and Prevention Strategies



- Reduction of plastic
 packaging and increasing the reuse
 - Improvements in plastics
 production at an industrial
 level including life cycle
 assessments (LCA)

90

LCAs to Limit Plastics in Use





Mitigation and Prevention Strategies

Section 6.1.3 Reducing Consumption



Reduce consumption of plastics

- Product Substitution
- Education & Awareness

ITRC MP Figure 6-1



Mitigation and Prevention Strategies

Section 6.1.4 Improving Disposal of Waste



- Source Collection and Post-Separation
 Disposal
- Reuse &/or Repurposing
- Waste to Energy and Feedstock
- Landfilling
- Bio-based and Biodegradable Plastic
 Alternatives
- Electronic Waste Recycling
- Enhancing

Distribution/Storage/Transportation

Stormwater Control

ITRC MP Figure 6-1



Mitigation Wrap-Up



Prevention and Mitigation

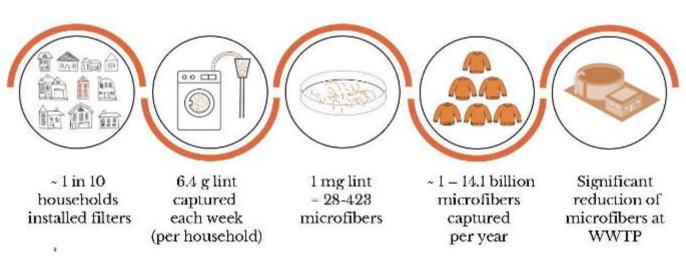






Case Study, Appendix A.6: Washing Machine Filters Reduce Microfiber Emissions to Aquatic <u>Ecosystems</u>

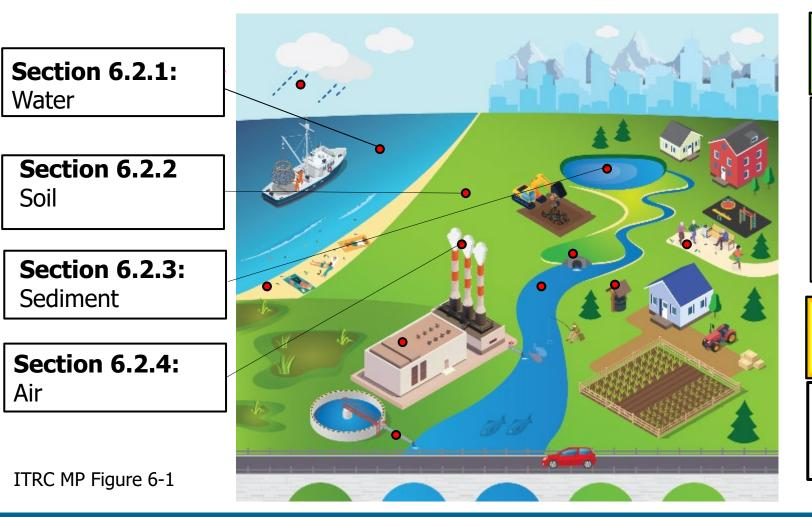




Source: Erdle, et al (2021)



Abatement Strategies



Field Implemented

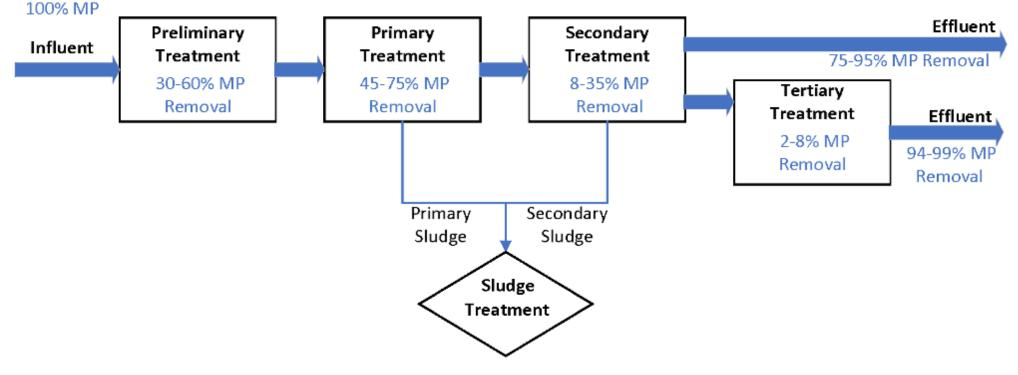
Demonstrated under full-scale conditions at multiple sites, by multiple practitioners and multiple applications, and are well documented in practice or peerreviewed literature

Developing Technologies

Researched at the laboratory or bench scale, but have not been field demonstrated



Estimation of MP Removal in Wastewater Treatment Plants



ITRC MP Figure 6-5 (Modified)

Source: Renee Lu, modified from Ali et al. (2021)



Treatment Technologies by Media – ITRC MP Tables 6-3 and 6-4

Table 6-3. Treatment technologies for MP in water

Treatment Category	Treatment Technology	Media	Advantages/ Efficiencies	References		
	Field Implemented (for Select Media)/General Remediation Technology					
	Rain garden (bioretention cell)	Stormwater	Up to 98% MP removal efficiency	Werbowski et al. (2021) ^[ed]		
cal	Developing Technology or at Lab Scale					
Biological	Biodegradation	Surface water, groundwater, wastewater, marine, soil, sediments	75–99% MP removal efficiency A consortium of organisms can be used as a treatment strategy	Gan and Zhang (2019), Han et al (2017), Hu et al. (2021), Pathak and Navneet (2017)		
	Developing Technology or at Lab Scale					
Chemical	Dhemical degradation (oxidation, hydrolysis)	Surface water	Up to 56% MP weight loss for Fenton-Ike system Builds off treatment technologies used for other contaminants	Hu et al. (2021) 278 ₀		
	Electrochemical oxidation	Surface water, groundwater, marine, wastewater, soil	S8% MP removal efficiency, and up to 86.8% with an additional oxident Quick treatment time; particularly effective for MP and NP destruction and effective for reducing MP size and mass and mineralizing NP	Kiendrebecoo et al. (2021) ^{[buil} te		

Field Implemented (for Select Media)/General Remediation Technology

Table 6-4. Potential treatment technologies for MP in soil

Treatment Category	Treatment Technology	Media	Advantages/ Efficiencies	References				
Developing Te	echnology or Lab Scale							
Biological	Biodegradation	Surface water, groundwater, wastewater, marine, soil, sediments	75–99% MP removal efficiency A consortium of organisms can be used as a treatment strategy.	Gan and Zhang (2019), Han et al. (2017), Hu et al. (2021), Pathak and Navneet (2017)				
Chemical	Electrochemical oxidation	Surface water, groundwater, marine, wastewater, soil	S8% MP removal efficiency, and up to 86.8% with an additional oxidant. Quick treatment time. Particularly effective for MP and NP destruction and effective for reducing MP size and mass and mineralizing NP.	<u>Kiendrebeogo et al. (2021)</u> [322] _{D*}				
Physical	Thermal (that is, pyrolysis and gasification)	Surface water, soil	S4% in MP weight loss for catalytic advanced oxidation process with hydrothermal hydrolysis.	<u>Hu et al. (2021)</u> ^[278] t-				
Phys	General Technology							
	Incineration	Sludge/biosolids, soil, air	Can be used for energy generation.	(Geyer, Jambeck, and Lavender Law 2017)				

Treatment Technologies by Media – ITRC MP Table 6-4

Treatment Category	Treatment Technology	Media	Advantages/ Efficiencies	References			
Developing T	chnology or Lab Scale						
Biological	Biodegradation	Surface water, groundwater, wastewater, marine, soil, sediments	75–99% MP removal efficiency A consortium of organisms can be used as a treatment strategy.	Gan and Zhang (2019), Han e al. (2017), Hu et al. (2021), Pathak and Navneet (2017)			
Chemical	E ectrochemical o. idation	Surface water, groundwater, marine, wastewater, soil	58% MP removal efficiency, and up to 86.8% with an additional oxidant. Quick treatment time. Particularly effective for MP and NP destruction and effective for reducing MP size and mass and mineralizing NP.	Kiendrebeogo et al. (2021) ^[322]			
Physical	Thermal (that is, byrolysis and gasification)	Surface water, soil	54% in MP weight loss for catalytic advanced oxidation process with hydrothermal hydrolysis.	<u>Hu et al. (2021)</u> ^[278] ⊳			
Phys	General Technology		1				
	Incineration	Sludge/biosolids, soil, air	Can be used for energy generation.	(Geyer, Jambeck, and Lavender Law 2017)			

Note: Removal % is based on lab studies



Summary from Mitigation & Abatement

- Source reduction critical in reducing MP in the environment
- ► Improve disposal of waste
- Considering different strategies simultaneously
- Existing treatment technologies have varied success
- Management of wastes produced during the treatment of MPs
- ► Further research on existing and new technologies is necessary



Today's Training Road Map





Web-based Document: ITRC MP-1



Figure 1-1. Microplastics in the environment. Source: Jonathan McDonald

1.1 What Are Microplastics?

Various organizations, agencies, and researchers have defined MP in different ways. For the purposes of this document, MP are particles that are greater than 1 nanometer (nm) and less than 5,000,000 nm (or 5 millimeters [mm]) in their longest dimension and consist of solid polymeric materials to which chemical additives or other substances may have been added (<u>CA SWRCB 2020</u>^[40]). Polymers that are derived in nature (for example, cellulose, amber, proteins, wool, or silk) that have not been chemically modified (other than by hydrolysis) are excluded from the scope of this document. Plastic particles less than 1,000 nm in their longest dimension are also referred to as nanoplastics (<u>NP</u>); as such, some, but not all, NP fall within the range of MP defined herein. Although the definition of NP is still being debated, it is accepted in scientific literature that they are produced by the fragmentation of MP (or larger particles), measure between 1 nm and 1,000 nm in length, and demonstrate a colloidal behavior. Figure 1-2 shows the sizes of various items that fall within the MP size range, including a strand of DNA (approximately 2.5 nm), a red blood cell (7,500–10,000 nm), a fly ash particle (10,000–20,000 nm), the diameter of a human hair (60,000–120,000 nm), and a drinking straw (approximately 5,000,000 nm). This guidance document is not



https://mp-1.itrcweb.org/

Topics Covered



Introduction

Environmental distribution, fate, and > transport

Sampling and analysis

Human Health and Ecological Effects

Regulatory Context

Mitigation, Abatement, and Best Management > Practices Introduction to Microplastics

- Environmental Distribution, Fate & Transport
- Sampling and Analysis
- Human Health and Ecological Effects
- Regulatory Context
- Mitigation and Abatement



Conceptual Site Model (CSM)

Multifunctional Tool

- Overview Information
- Document Navigation





Section 7: Data Gaps and Future Research Needs

- Fate and Transport
- Sampling and Analysis
- Health Risks
- Trophic Transfer
- Ecological Exposure
- Mitigation and Abatement



Case Studies: Appendix A

- ► A.1: California Approach for Microplastics
- A.2: Consequences of Microplastics on Various Ecological Endpoints in the Chesapeake Bay and its Tributary Estuary, the Potomac River
- ► A.3: Impact of Disposable PPE and Single Use Plastic Items During the Pandemic
- ► A.4: Nurdles Along the Gulf Coast
- ► A.5: Effects of 6PPD-quinone on Coho and Chum Salmon
- ► A.6: Washing Machine Filters Reduce Microfiber Emissions to Aquatic Ecosystems



ITRC Microplastics Outreach Toolkit

General information on outreach



General Audience

- Fact Sheets
- Social Media Materials



Scientific Community

- Fact Sheets
- Social Media Materials
- Presentations

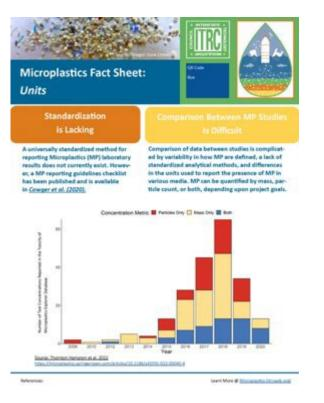


Decision Makers

- Fact Sheets
- Social Media Materials
- Presentations




Examples from Draft Toolkit





Refuse, Reduce, Reuse




and outdoor dust due to atmospheric Occupational exposures (e.g. 3D printing and textile industry) are also well-Ingestion - Ingestion of contaminated food and water and other liquids is an important route for exposures to microplastics. Some organisms feed on microplastics.

mistaking them for food. Other organisms are exposed through trophic transfer as shown in the diagram. Dermal contact - Humans are exposed through contact with impacted water or by use of personal care products that contain microplastics. Dermal exposure is also a key route of exposure for aquatic and terrestrial organisms.

Page 1

The Interstate Technology and Regulatory Council (ITRC) is a state-led environmental coalition devoted to ERIS creating innovative solutions, best management practices, documents, and trainings to foster technical knowledge and ECOS guality regulatory decision-making to protect human health and the environment, Visit Home - ITRC (itrcweb.org),





Question and Answer Session

