


Although I'm sure that some of you have these rules memorized from previous CLU-IN events, let's run through them quickly for our new participants.

Please mute your phone lines during the seminar to minimize disruption and background noise. If you do not have a mute button, press *6 to mute #6 to unmute your lines at anytime. Also, please do NOT put this call on hold as this may bring delightful, but unwanted background music over the lines and interupt the seminar.

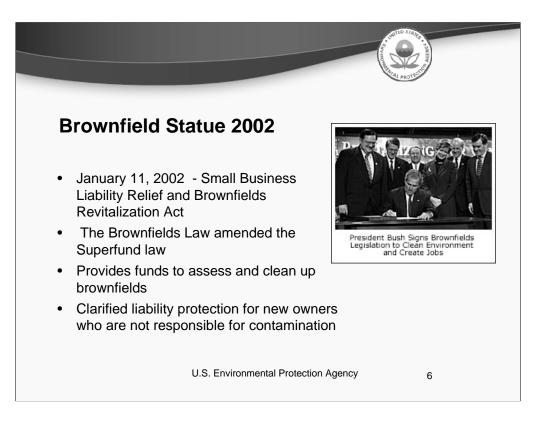
You should note that throughout the seminar, we will ask for your feedback. You do not need to wait for Q&A breaks to ask questions or provide comments. To submit comments/questions and report technical problems, please use the ? Icon at the top of your screen. You can move forward/backward in the slides by using the single arrow buttons (left moves back 1 slide, right moves advances 1 slide). The double arrowed buttons will take you to 1st and last slides respectively. You may also advance to any slide using the numbered links that appear on the left side of your screen. The button with a house icon will take you back to main seminar page which displays our agenda, speaker information, links to the slides and additional resources. Lastly, the button with a computer disc can be used to download and save today's presentation materials.

With that, please move to slide 3.










Brownfields Definition

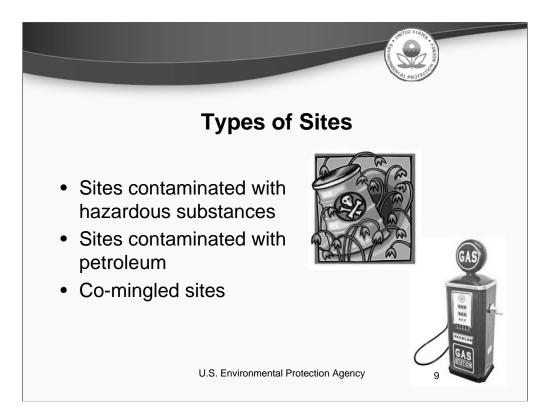
Real property, where the expansion or reuse may be complicated by the presence or potential presence of hazardous substances, petroleum products or property that is a mine-scarred land



Emeryville before redevelopment

U.S. Environmental Protection Agency





Hazardous Substance Sites


Examples:

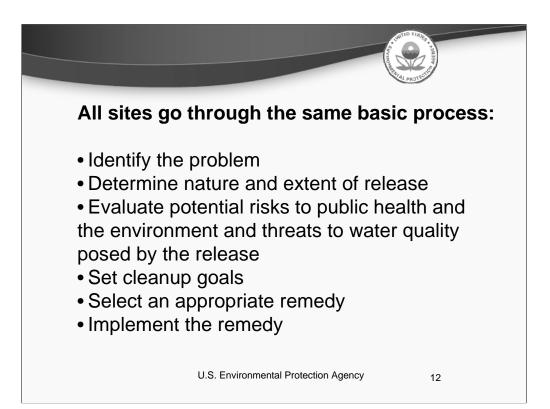
- Plating Shops
- Auto Shops
- Salvage Yards
- Dry Cleaners
- Mine Scarred Lands
- Illegal Drug Labs

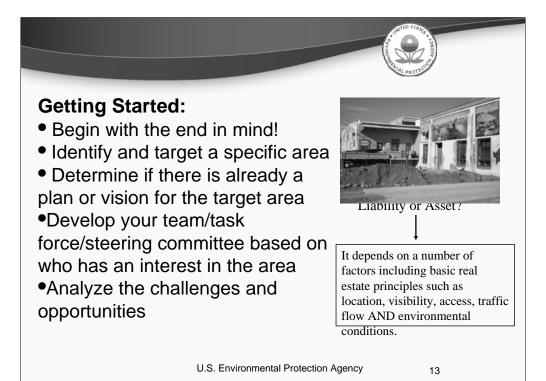


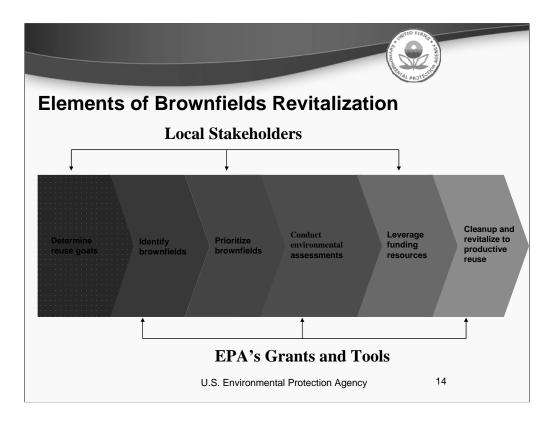
Kapolei, HI - Oahu Sugar Company pesticide mixing plant

U.S. Environmental Protection Agency

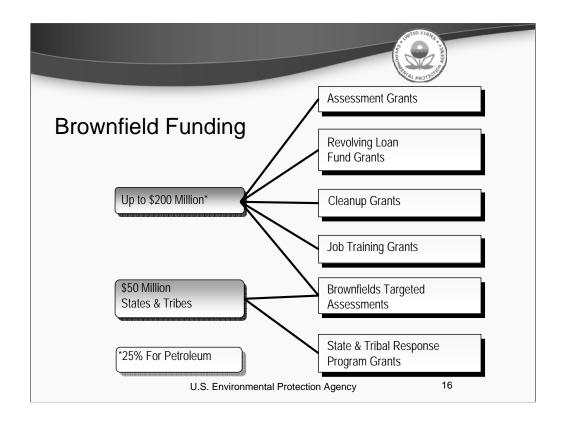








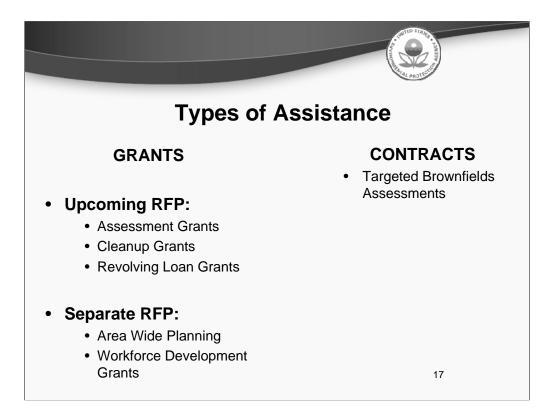




MARY:

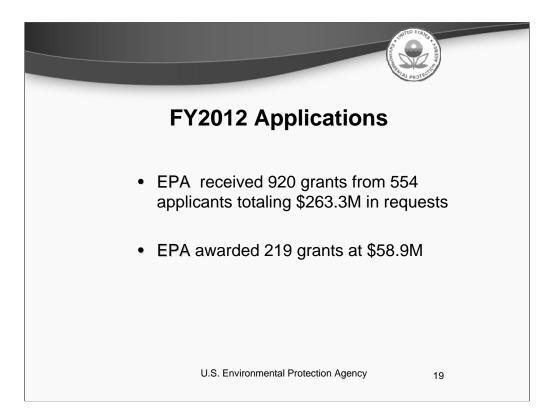
No we are going to discuss the types of EPA Brownfields grants. This shows the amount we are allowed to get statutorily. We never get 200 million - it is usually between 75 -90 million. We will discuss about each grant in greater detail, but this shows you the big picture - I've included all of what we offer here and the funding amount on a national level.

Approximately \$70-80 goes towards the different grant programs which include, assessments grants, revolving loan funds grants, direct cleanups, job training, and brownfields targeted assessments.



Focus today is on RFP coming out in the summer on: assessments, Clean Ups, RLF



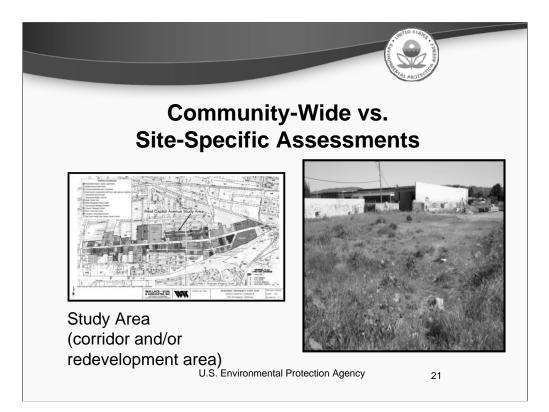


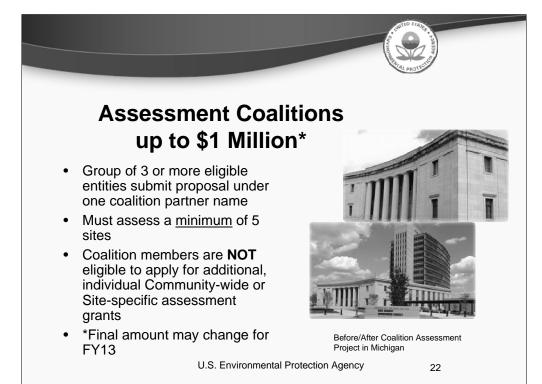
Assessment Grants \$200 - \$400K

- Inventory of sites
- Phase I & Phase II assessments
- Reuse, cleanup plans and community outreach
- Petroleum & Hazardous Substances combined into <u>one</u> application
- Can ONLY apply for <u>1 site-specific</u> assessment grant & must have completed Phase I

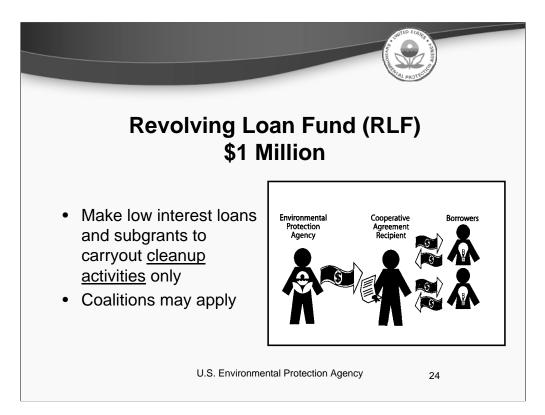


U.S. Environmental Protection Agency









Area Wide Planning Grant

- EPA program to provide planning assistance (not for site assessment or cleanup)
- Assistance given for:
 - advancing an ongoing local planning process,
 - developing a brownfields area-wide plan, and
 - identifying next steps and resources needed to implement the plan

...within a *brownfields-impacted area* such as a neighborhood, district, corridor, etc



Workforce Development \$300K

- 2-year grant
- Example training courses:
 - ✓ 40-hr. HAZWOPER
 - ✓ Lead/Asbestos Certs
 - ✓ Soil and water sampling
 - ✓ Intro Phase I assessment
 - ✓ 10-hr OSHA Safety Training

U.S. Environmental Protection Agency

Targeted Brownfield Assessments Not a Grant – EPA Contract

- Rolling Application
- EPA Contractors to do Assessments
- Work can include: Inventories, Phase 1, Phase 2, Clean Up Plans



Hwy 99 Corridor Study 2011 Fresno, CA 6 miles long inventory of BF sites

U.S. Environmental Protection Agency

