





# Il Commissario di Governo per l'Emergenza Rifiuti in Campania - Italia

# PHYTOTOXIC DAMAGE AND REMEDIAL ACTIONS AT AN OLD LANDFILL SITE IN SOUTHERN ITALY

Antonio Ragozzino, Astolfo Zoina - *University of Naples "Federico II" – Faculty of Agricultural Sciences*Arcangelo Cesarano - *Government Commissioner for Waste Emergency in the Campania Region*Sergio D'Offizi, Vito de Novellis, Paolo Tagliaferri, Antonio Mangiolfi -SOGIN – Nuclear Plant Management Company

NATO / CCMS Pilot Study – Prevention and Remediation in Selected Industrial Sectors: Rehabilitations of Old Landfills CARDIFF, May 23 – 26, 2004

## LANDFILL SITE

Over 2,000,000 m³ of municipal solid wastes have been disposed in Paenzano landfills, sited in the city of Tufino near Naples, Campania, Southern Italy, in the periods 1996÷1999 (Paenzano 1 landfill) and 1999÷2001 (Paenzano 2 landfill).

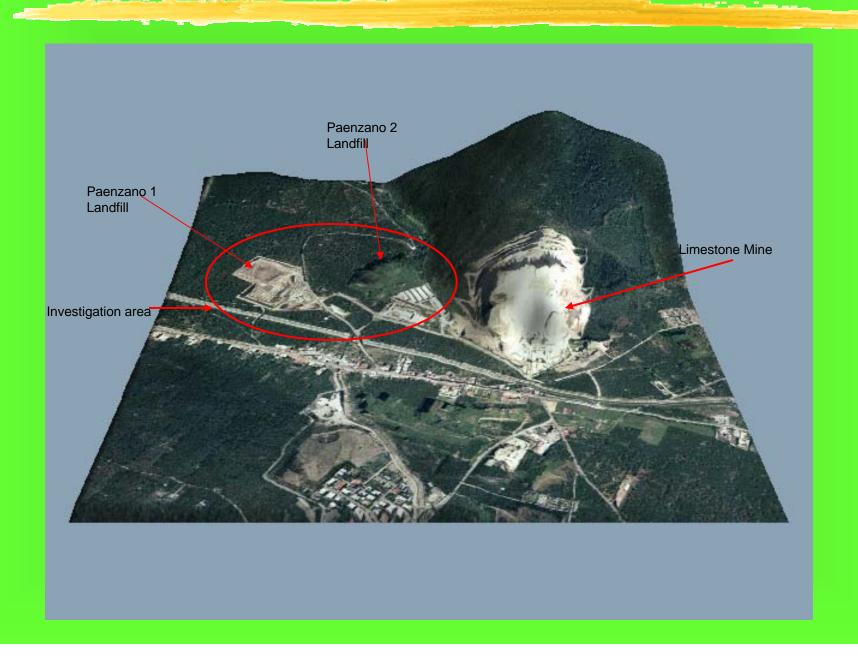




NA.



## LANDFILL SITE AND INVESTIGATION AREA



## LANDFILL SITE AND INVESTIGATION AREA



Paenzano 1 Landfill



Paenzano 2 Landfill

#### **PURPOSES**

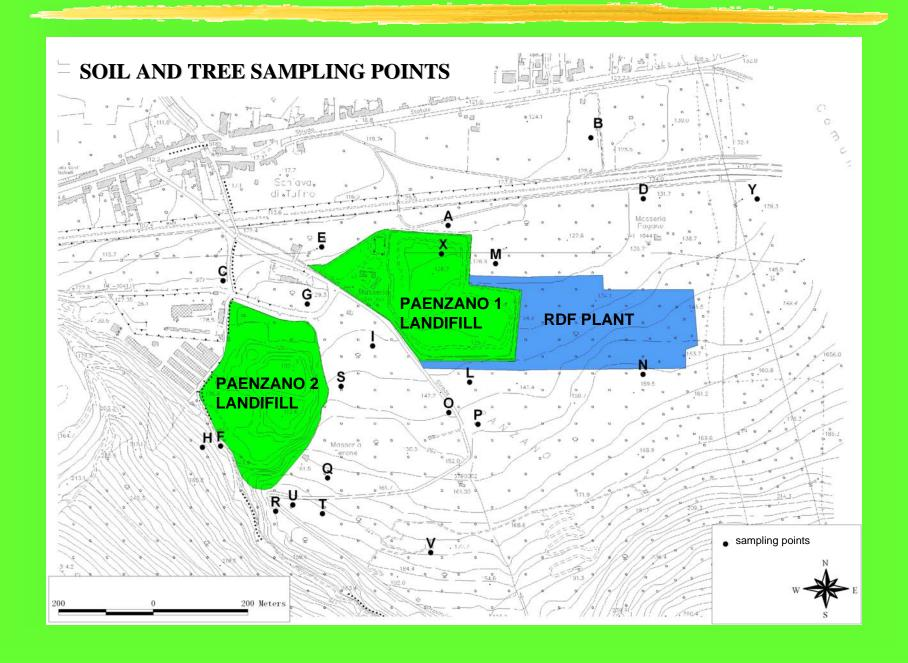
Definition of the phytosanitary conditions of the cultivated land around the two landfills Paenzano 1 and Paenzano 2.

Study of the phenomena of declining and death of vegetation.

Determination of the possible negative effects on the surrounding area vegetation caused by the two landfills.

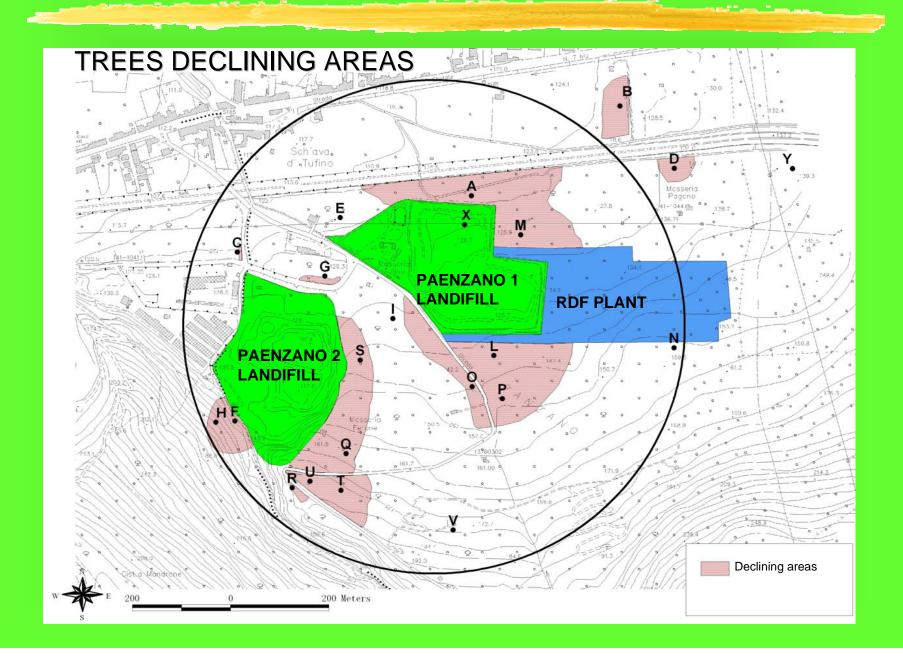
#### **METHODS**

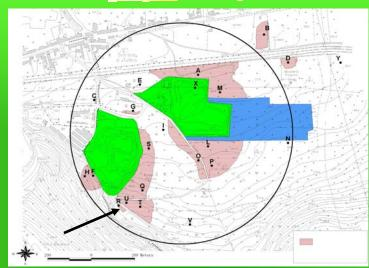
- Location of the monitoring area (01/2002 12/2002), where plant samples were taken.
- Interviews with farm owners where tree decline was evident in order to reconstruct the anamnesis.
- Periodical inspection on the vegetative status of trees and weeds.
- Selection of declining plant samples to be analysed according to species, age and physiological condition.
- Distribution of declining trees, and apparently healthy ones, in relation with the distance from landfills.
- Sampling of plant tissues and/or epigeous/ hypogeous organs according to the evidence of symptoms during the investigation period.
- Collection and transportation of soil samples from the area of declining trees to a screen house in order to verify phytotoxic effects under controlled environment conditions.



#### LAB INVESTIGATION

- Visual and dissecting examination of tree samples.
- Preparation of moist chamber and isolation of fungi and bacteria.
- Purification and transfer of the inocula in order to identify the isolated organisms.
- Test of pathogenicity.
- Histopathology of herbaceous and woody tissues.
- Assessment of the final result in comparison with the data obtained from other institutes involved in the research of the physico - chemical structure of the soil and related watery and gaseous components.
- Drawing up of an intermediate and final report.



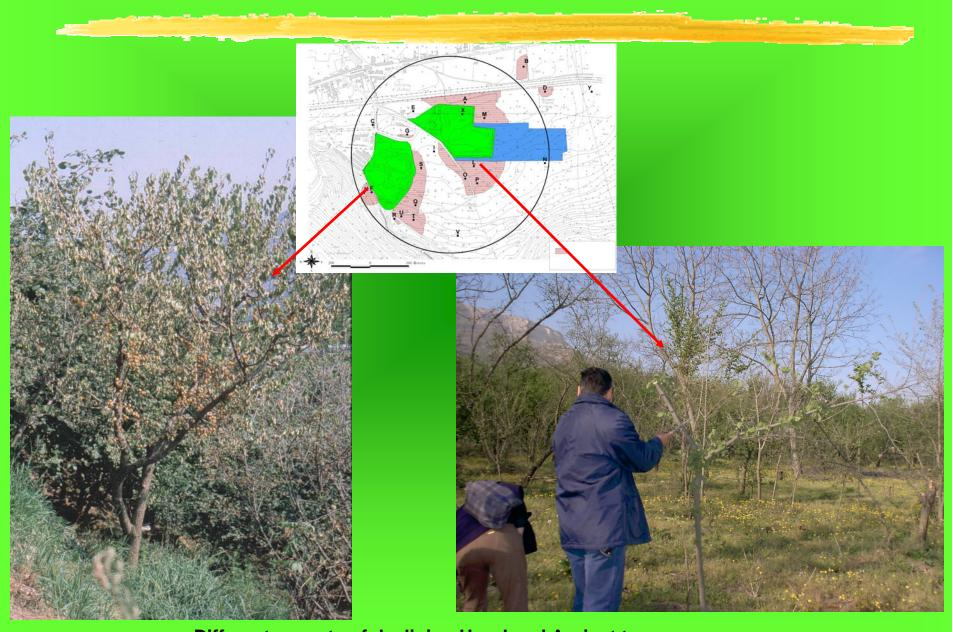




U area – It is clear that weeds with tap-root (amaranthus sp) were severely damaged.



**Detail of the U area** 



Different aspects of declining Hazel and Apricot trees

#### **SOIL SURVEY**

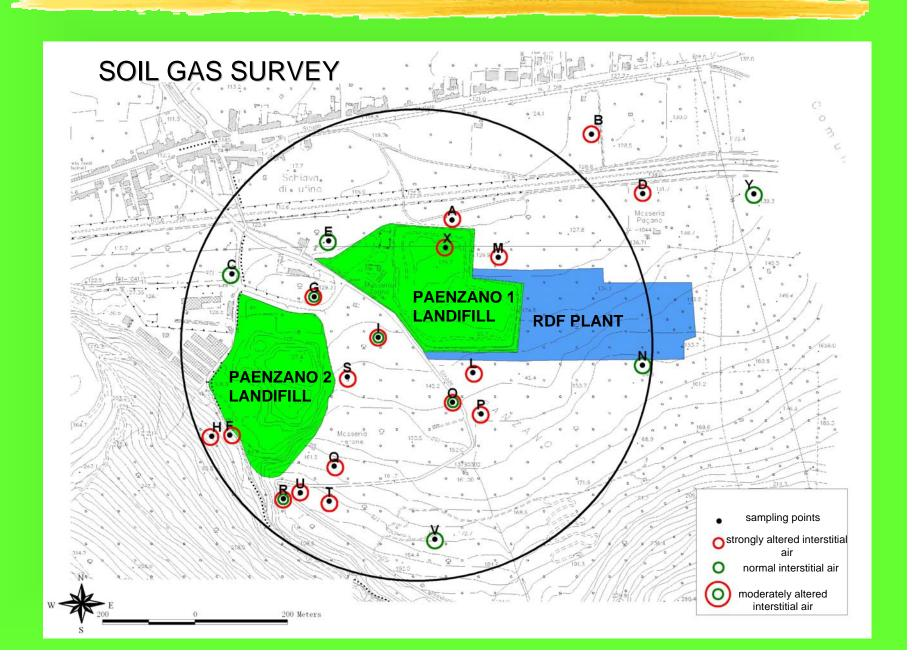
Following the tree-tissues sampling, a survey of the soil has been carried out in order to identify possible causes able to threat vegetation health.

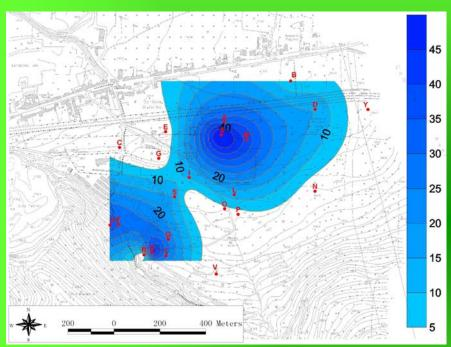
Samples of the interstitial gas have been taken to verify its temperature besides CO2, CH4, O2 and N2 contents.

The aim was to investigate the possible correspondence of damaged vegetation with areas having anomalous temperature and gas content, and their relationship with biogas released into the environment by the nearby landfills.

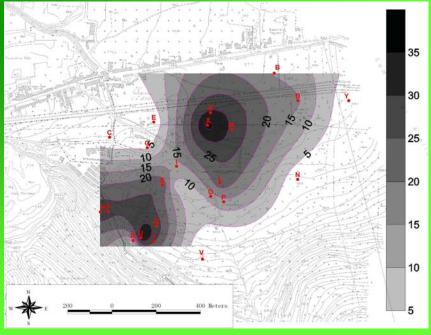
	A	В	С	Б	E	F	G	Н	1	J	К	L	М	B.I.	0	Р	0	B	S
1		  UO-T:-GAS-Campioni		-	-		ы	п	- 1	٧.	D	85.00	1*1	14		E	4	П	
2	TOPIN	IO-1 -GAS-Campioni	reg.xis		Ton	nnarahura.	dal tarrana	ماند	usto allo e	en(andit à	di 21	0.40 4.00	om noi mo	ei d		agio o C	Mohro	1002	-
3			-	Temperature del terreno illevate alle profondità di 20, 40 e 80 cm nei mesi di Maggio e Ottobre 2002  Maggio Ottobre Maggio Ottobre Maggio Ottobre Analisi dei gas interstiziali. 5-201														5 2002	
4	7	Campioni vegetali	Gas			20	20		40	40		80	80		× 1110	02	N2	CH4	
5	A	22,23,24,25,40,41	-		Α	23,2	1B,1		23,1	18,5		21,8	20		A	1,0	36,4	31,7	30,9
6	^	2220,24,63,40,41	biogas		0	20,2	10,1		20,1	10,4		210	20		A	0,8	35,2	31,9	321
7	В	44,45,46,47	biogas		В	19,6	21,5		22,6	22,1		225	23,1		~	0,8	79,3	5,4	14,4
8	C	34,35	aria		С	18,2	17,1		17,8	18,8		172	21,6		С	20,7	78,7	0,0	0,5
9	D	26.42.43	biogas		D	27,2	20,6		26,1	21,2		25,2	22,6		D	0,6	69,8	15,0	15,9
10	E	38,39	aria		E	17	14,2		16,7	15,2		15,9	15,3		E	20,6	78,7	0,0	0,7
11	F	0.000	biogas		F	26,2	17,7		29	19,1		28,1	22,9		F	0,7	42,6	30,5	26,3
12	G	np 2728,36,37	a-b		G	19	14,6		20,2	15,1		20,2	nd		G	15,2	80,3	0,0	4,5
13	Н	20,21,29,10,31,32,33	biogas	-	Н	43,1	22,3		42	26,2		39,1	28,7		Н	1,1	38,1	34,2	28,8
14		2021,23,40,31,32,33	biogas		-	45,1	20,3		72	20,2		30,1	20,1		Н	0,9	36,6	33,2	29,3
15	1	1,2,3,4	a-b		1	21,8	18		22,2	20		22,3	22,1		1	13,4	78,6	0,0	6,4
16	Ĺ	5,6,48,49	biogas		Ĺ	25,3	21,8		28,1	23,3		26	24		L	2,9	61,5	12,5	23,0
17	-	2,0,40,43	biogas		_	20,0	21,0		20,1	20,0		20	2.7		L	1,5	60,4	13,6	24,4
18	М	np	biogas		М	29	20,1		27,8	21,7		26	21,6		М	3,6	28,7	38,6	29,0
19	N	7,8,9	aria		N	17,8	12,6		16,6	13,8		162	14,8		N	20,9	78,7	0,0	0,4
20	0	51,52	a-b		0	24	24,4		23,5	26,4		235	26,2		0	14,7	80,0	0,0	5,4
21	Р	50	a-b		P	24	24,3		23,5	25,1		26,90	25,3		P	7,4	76,3	2,7	13,7
22	Q	np	biogas		Q	28,7	21,2		28,3	23,1		25,9	23,1		Q	0,5	47,5	23,8	282
23	Q	mp	biogas		٩	20,1	21,2		20,0	20,1		20,0	20,1		Q	0,5	48,0	23,7	278
24	B	15,16,17,18,13	a-b	-	R	21,8	20,1		21,9	20,7		23,2	21,3		R	10,6	80,3	0,0	9,1
25	S	53	biogas		S	26,5	20,2		28,3	21,5		27	24		S	0,9	59,0	15,0	25,1
26	-		72		S1	20,0	15		20,0	16,5			16,7		S	0,6	58,3	15,1	26,0
27	Т	55,56	biogas		T	28	19,8		27,6	21,1		25,6	20,7		T	3,0	45,7	26,3	25,0
2B	Ü	10,11,12,13,14	biogas		u	29,9	23,7		29,8	24,6		28,2	24,8		U	0,7	16,8	46,9	35,6
29	-	rollificitolia	Diogas		-	20,0	Lei		20,0			20,2	21,0		U	0,8	17,0	46,1	36,1
30	٧	58	aria		٧	16,2	13,2		5,8	13,9		14,4	16,2		y	20,8	78,8	0,0	0,5
31	X		biogas		X	25,2	10,2		27	10,4		25,2	10,2		X	1,4	5,2	56,6	36,8
32	.,		-10 940												X	1,1	4,8	56,5	37,7
33	Y		aria		Y	16			15,1			14			Y	20,4	78,6	0,0	1,0
34	-		1									- 100			Y	20,4	78,8	0,0	0,8
35							1									20,1	10,0	0,0	0,0

Soil temperature and soil-gas composition





**CH<sub>4</sub> Isoconcentration** 



CO<sub>2</sub> Isoconcentration





Roots severely damaged ("steamed") by vapour showing blue – grey tissues





Cross section of a hazel root. The phloem is brown and dead



The cambium is completely dead and areas of collapsed cells are visible

#### **CONCLUSIONS**

- •The field observations and all laboratory investigations definitely exclude the presence of primary biotic agents as a cause of plant declining in the landfills area.
- •The histopathologic analyses of root samples clearly showed that tissue cells had died because of their exposure to incompatible temperature.
- •It can be supposed that high temperatures and lack of oxygen could have impacted on the plants at the same time, or even with synergic effects.
- •The analyses of interstitial gas composition and the temperature measurements at different depths in different farming areas, showed anoxic conditions and anomalous heat in all soils where recent or old plant declining was evident.

#### **CONCLUSIONS**

• In the analysed soils, no potentially phytotoxic substances, either in the solid components or in the liquid ones, were found.

• The results of growth tests on five different vegetal species, carried out at the Plant Pathology Department in soil samples taken from the declining area, clearly showed that the agent of plant declining was not in a steady form.

• Blending and airing those soils was sufficient to remove the cause of declining, that is, a fleeting agent (heat) and/or a volatile agent (biogas).

#### LANDFILL GAS MITIGATION

A mitigation plan based on two typologies of gas extraction well networks has then been laid out:

- improvement of a well system for the extraction of landfill gas inside the landfills connected to a plant for recovery and production of electric energy,
- drilling of perimetral wells beyond landfill boundaries having a barrier function to landfill gas diffusion outside landfill bodies.

# LANDFILL GAS MITIGATION



Paenzano 1 - August 2002



## LANDFILL GAS MITIGATION



Paenzano 2 - August 2002

