State Coalition for Remediation of Drycleaners (SCRD): National Overview of Cleanup Strategies in the United States

William J. Linn, PG Florida Department of Environmental Protection



State Coalition for Remediation of Drycleaners

- Established in 1998
- Supported by U.S. E.P.A. Superfund
 Remediation Technology Innovation Office
- Thirteen Member States + Four Represented States
- SCRD holds annual meetings and teleconferences every six weeks

SCRD Website http://WWW.DRYCLEANCOALITION.ORG

- Profiles on 118 drycleaning sites in remediation
- SCRD Papers on Technical & Administrative Issues
- Drycleaning Chemical Database
- Virtual Tour of Drycleaning Operation
- Reference Materials
- Many Links to State and Federal Websites with Drycleaning-related Information
- Semi-annual Newsletter

SCRD Members/Year Drycleaning Cleanup Program Initiated

- 1994: Connecticut, Florida
- 1995: Kansas, Minnesota, Oregon, South Carolina
- 1997: Illinois, North Carolina, Tennessee, Wisconsin
- 2000: Alabama, Missouri
- <u>2003: Texas</u>

Types of Cleanup Programs

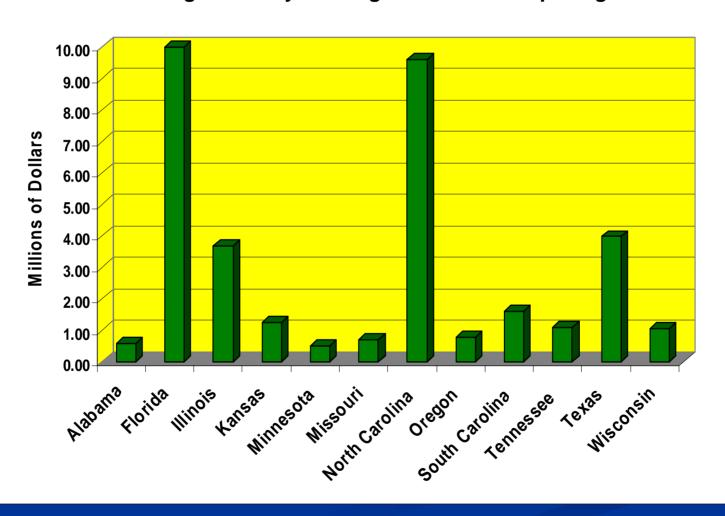
State Lead Programs: Florida, Kansas, North Carolina, Oregon*, South Carolina, Texas

Reimbursement Programs: Alabama,
 Connecticut, Illinois, Minnesota, Missouri,
 Oregon*, Tennessee, Wisconsin

State Programs Funding Sources

- Gross Receipts Tax
- Sales Tax
- Solvent Tax
- Deductible Fee
- Registration Fee
- Penalties & Fines

Annual Funding State Drycleaning Solvent Cleanup Programs



Pollution Prevention

- Secondary Containment
- Closed-loop/Direct Coupled Solvent Delivery
- No Wastewater Discharge to Sewer/Septic System
- No PCE Transfer Machines
- Spill Reporting Requirements
- Drycleaning Operator Certifications Requirements
- Best Management Practices
- Floor drains must be sealed.

Current SCRD Statistics

3388 Drycleaning Sites in Member Programs

■ 1449 Contamination Assessments Initiated at Sites

680 Contamination Assessments Completed at Sites

357 Remedial Systems Installed

Remediation Completed at 138 Sites

290 Sites Closed



Drycleaning Cleanup Program Problems

- \$\$\$ Many sites, expensive cleanups, few dollars!
- Revenue Collection
- Ongoing Compliance Issues
- Prioritization
- Site Access
- Permitting Issues
- Co-mingled Plumes
- Offsite Notification of Contamination
- Vapor Intrusion
- Remedial Strategies

Range of State PCE Cleanup Target Levels

Soil: 0.030 to 100 mg/Kg

Groundwater: 0.0002 mg/l to no groundwater assessment required







Soil Remedial Technologies Utilized

- Soil Vapor Extraction
- Excavation/Removal
- Passive Venting
- Mobile Injection Treatment Unit
- "Heated" Soil Vapor Extraction
- Chemical Oxidation (KMnO₄)
- Hydrogen Release Compound

Heated Soil Vapor Extraction System




TRENCHBOX INSTALLATION





ISR - EXCAVATION





AIR SPARGING BACKFILL W/WELLS





Groundwater Remedial Technologies Utilized

- Pump & Treat
- Air Sparging
- Dual/Multi-phase Extraction
- Recirculating Wells
- Chemical Oxidation
 Using: Fenton's Reagent,
 KMnO₄, NaMnO₄,
 Ozone
- Biostimulation Using:
 Molasses, HRC, HRC-X,
 ORC, EOS, Potassium
 Lactate, Ethyl Lactate,
 Dextrose

- Biostimulation continued: sodium lactate, corn syrup
- Bioaugmentation Using:
 EOS B₁₂, Bio-Dechlor
 Inoculum,
 Pseudemonous
- Co-Oxidation
- Zero-Valent Iron
- Co-Solvent Flushing
- Surfactant-Enhanced Aquifer Remediation (SEAR)



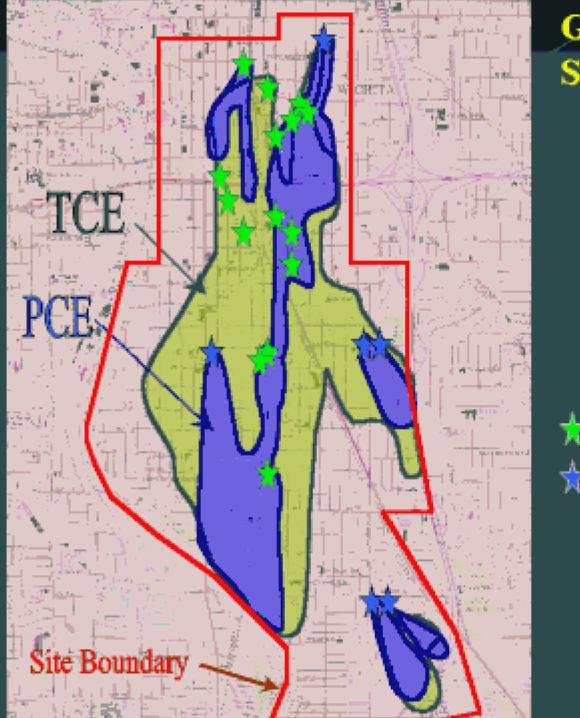






Gilbert-Mosley Site

- 3,850 Acres in the site
- 2,115 acres above MCL, 1,221 acres above ACL
- Site is approx. 4 miles (N-S) x 2 miles (E-W)
- Six plumes defined by City of Wichita (acres > ACL)
 - Plume A 470 Acres
 - Plume B 250 Acres (partial drycleaner)
 - Plume A-B 8 Acres
 - Plume C 60 Acres
 - Plume D 33 Acres (drycleaner only)
 - Plume E 360 Acres (partial drycleaner)
 - Plume F 40 Acres (drycleaner only)



Gilbert-Mosley Site, Wichita, KS



Legend





SCALE (MILE)

Remedial Strategies

- Remediate Entire Plume to Cleanup Target Levels
- Remediate the Contaminant Source Area
- Contain the Plume
- Remediate Soil, Utilize Monitored Natural
 Attenuation for Contaminated Groundwater
- Employ Risk-Based Corrective Action

Costs/Strategies

- Low end cleanup costs (assessment + remediation) = \$ 250,000
- High end cleanup costs ???? \$Millions
- "Success" is dependent on assessing risks, prioritizing work and allocating resources to the sites that represent real threats to receptors.
- In order to be successful, there must be fundamental changes in the way states approach site cleanup.
- Cleanup eligibility must be directly tied to regulatory compliance for active drycleaning facilities.

For everyone that says it can't be done.....







