

Results from a Bench Scale Passive Treatment System Designed for Removing Sulfate at a Site on Vancouver Island, BC

Presented by, Eric Blumenstein, PE, Golder Associates Inc.





Presentation Overview

- Site Location / Background
- Desires / Needs of Site
- Traditional Sulfate Removal Technologies
- Biological Sulfate Removal
- Bench Testing Construction (March 2011)
- Bench Testing Results (Summer 2011)
- Consideration for Demonstration System Design
- Demonstration System Design Overview
- Path Forward





Site Location / Background / Needs

- Underground coal mine (not hard rock)
- Active workings
- Inactive workings
- Seep into freshwater lake
- Mining influenced water:
 - Sulfate
 - Iron
 - Arsenic
- Desire for:
 - Low long-term operating and maintenance costs
 - Operate in cool weather
 - Fit on available land





SULFATE REMOVAL TECHNOLOGIES



Traditional Sulfate Removal Technologies

- Reverse Osmosis (RO) Membrane Filtration:
 - Proven technology
 - Capital cost
 - Operating and maintenance cost
 - Labor
 - Chemicals
 - Power
 - Equipment maintenance
 - Brine production / disposal





Traditional Sulfate Removal Technologies




- Chemical Precipitation
 - Barium chloride
 - Lime
 - Proven technology
 - Capital cost
 - Operating and maintenance cost
 - Labor
 - Chemicals
 - Power
 - Equipment maintenance
 - Sludge production / disposal





Potential New Sulfate Removal Technology

- Biological sulfate removal:
 - Active or passive
 - Not a new concept
 - Biochemical reactors (BCR):
 - Sulfate reducing bioreactors (SRBR)
 - Succesive alkalinity producing systems (SAPS)
 - Reducing alkalinity producing sytsems (RAPS)
 - Limitations:
 - Sulfate reduction is limited by carbon availability
 - Need to sequester reduced sulfate

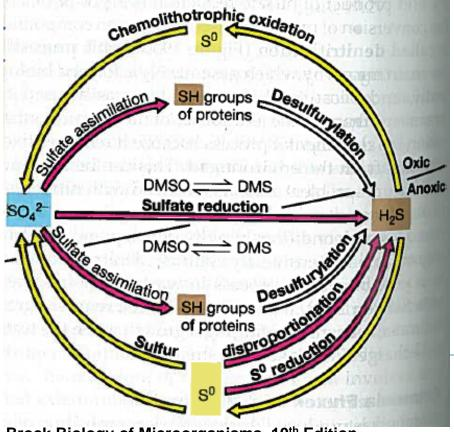






Potential New Sulfate Removal Technology

- Sulfate biologically reduced to sulfide:
 - Some sulfide forms metal precipitates (metal sulfides)
 - Some adsorbs to surface area on substrate
 - Some sulfide leaves the BCR as sulfide anion or hydrogen sulfide



- Excess sulfide in BCR effluent can:
 - Cause health and safety issue and
 - Convert back to sulfate upon leaving cell and being re-oxidized



Brock Biology of Microorganisms, 10th Edition



Potential New Sulfate Removal Technology

- Options for "sequestering" excess sulfide:
 - Harvest reduced sulfate in BCR effluent (difficult to design and extensive O&M)
 - Add source of sacrificial iron (sulfide anion binds to iron cation and form iron sulfide precipitate):
 - Add iron prior to BCR
 - Mix iron into BCR substrate
 - Add iron to BCR effluent



BENCH SCALE BIOCHEMICAL REACTOR CONSTRUCTION

March 2011





CELL MIXTURES ON AN AS RECEIVED BASIS					
Material	Cell 1	Cell 2	Cell 3	Cell 4	Cell 5
Wood Chips	74.7%	59.7%	53.7%	50.7%	74.7%
Sawdust	0%	15%	0%	0%	0%
Hay	10%	10%	10%	10%	10%
Limestone Chips	15%	15%	10%	7%	15%
Natural Iron Ore	0%	0%	0%	32%	0%
Hedin Iron	0%	0%	26%	0%	0%
Animal Manure (Inoculum)	0.3%	0.3%	0.3%	0.3%	0.3%
Total	100%	100%	100%	100%	100%
Logic	Baseline 1 Woodchips	Baseline 2 Woodchips + Sawdust	Hedin Iron Fe(OH ₃)	Natural Iron Ore 40% Iron	Baseline 1 Woodchips























BENCH SCALE BIOCHEMICAL REACTOR RESULTS

March – September 2011

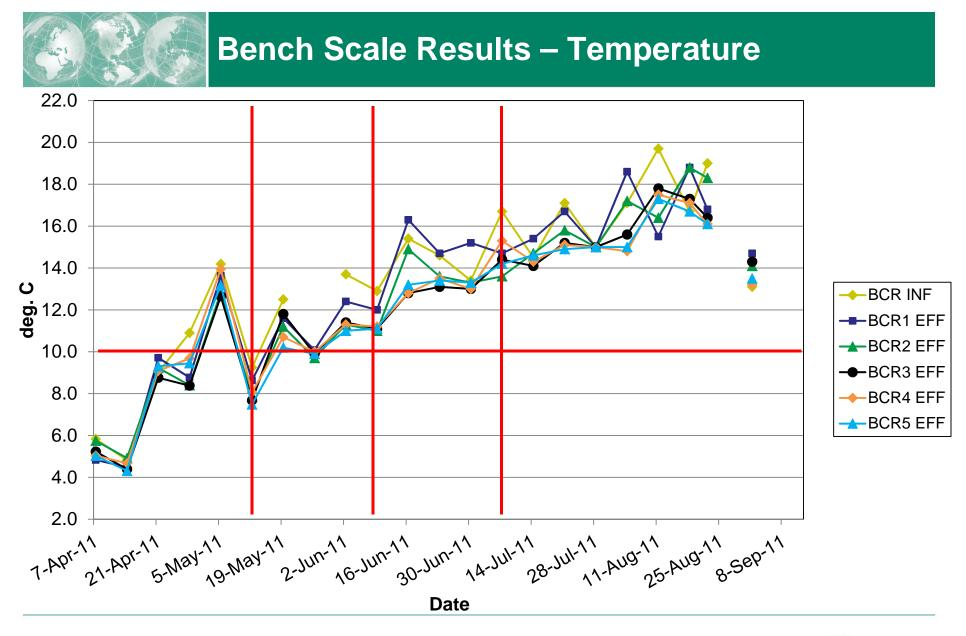




Bench Scale Testing Periods

- Initial Incubation Period (31 March 6 April)
- Primary Start-up Period (7 April 12 May)
- Second Incubation Period (13 May 8 June)
- Second Start-up Period (9 June approximately 7 July)
- Steady-State Operations (approximately 7 July 1 September)

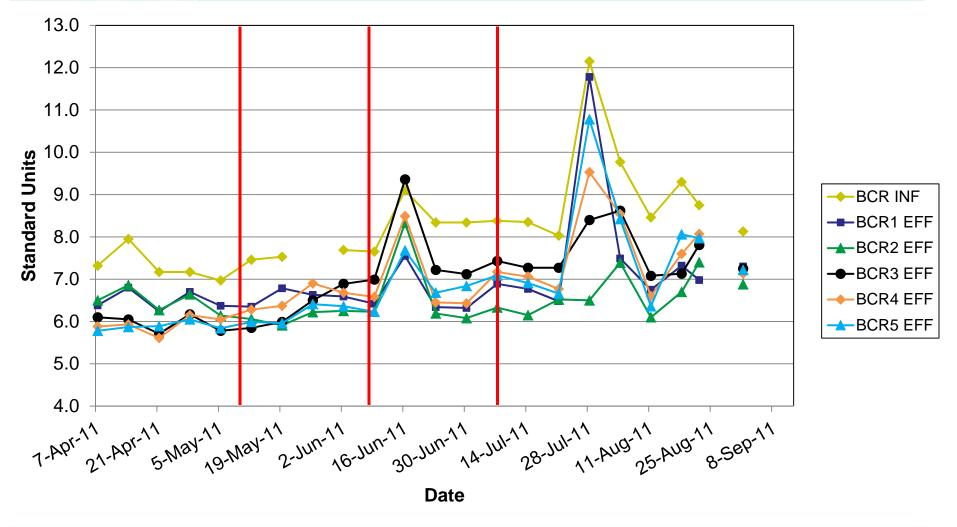




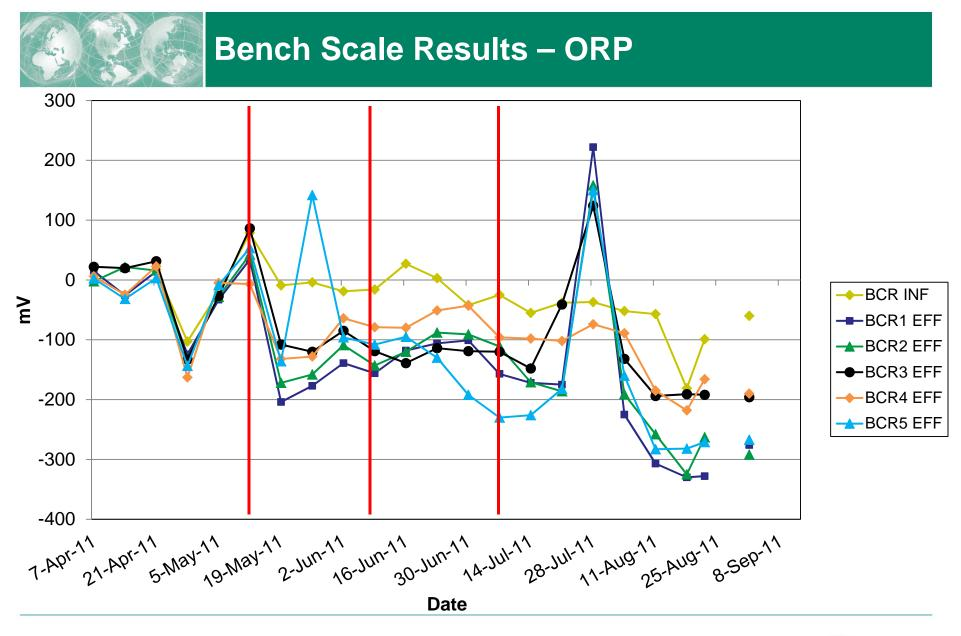




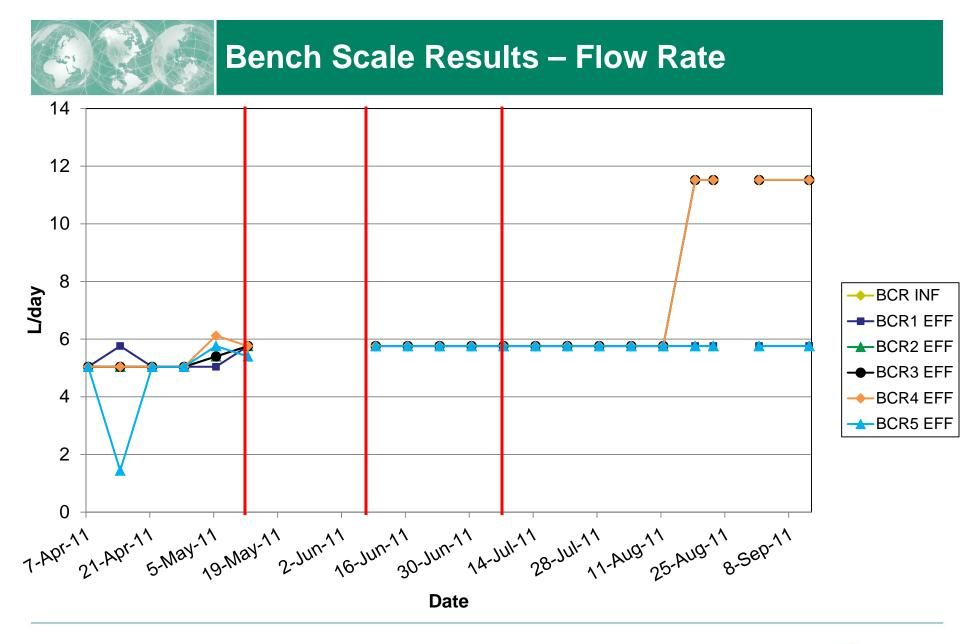
Bench Scale Results – pH



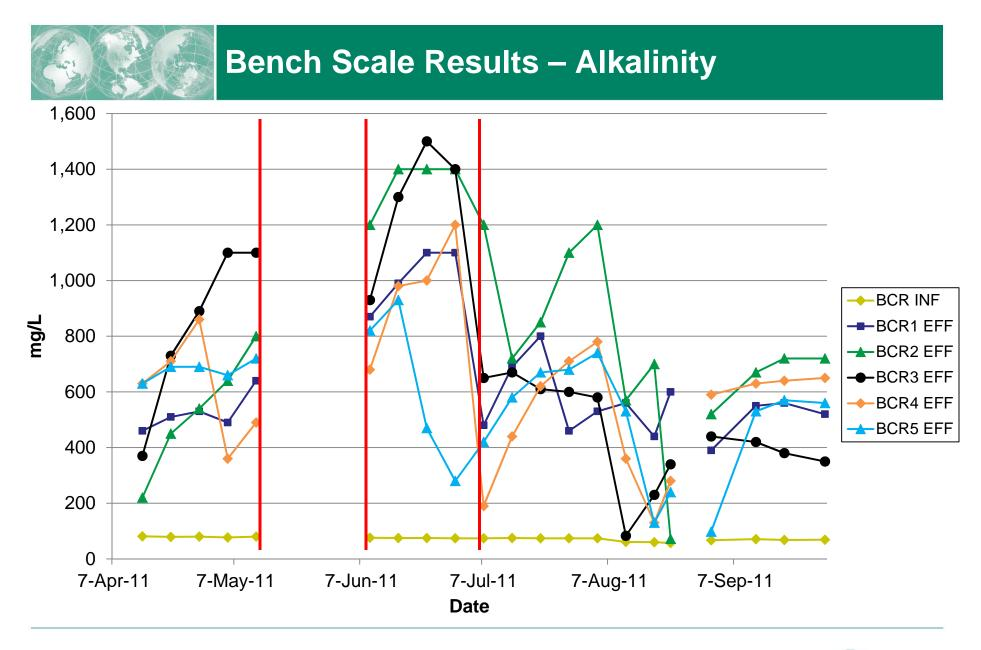








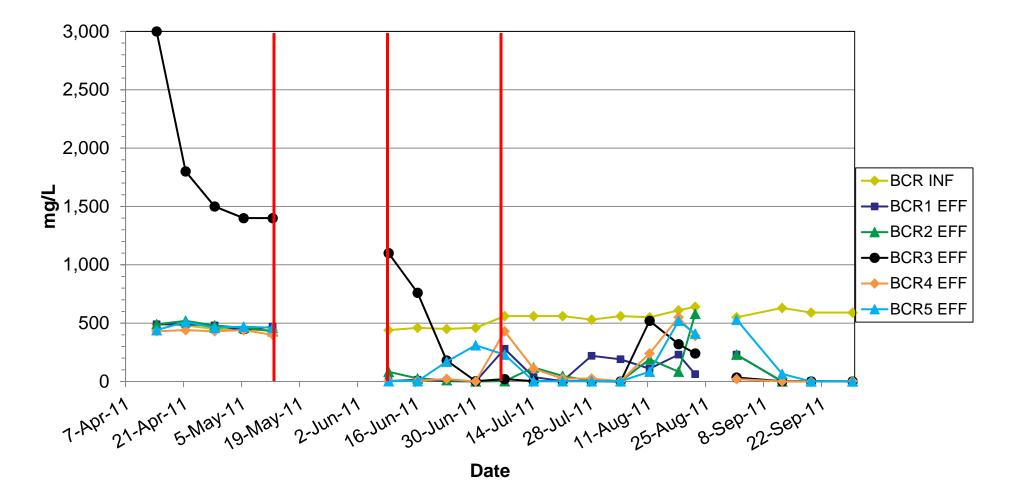








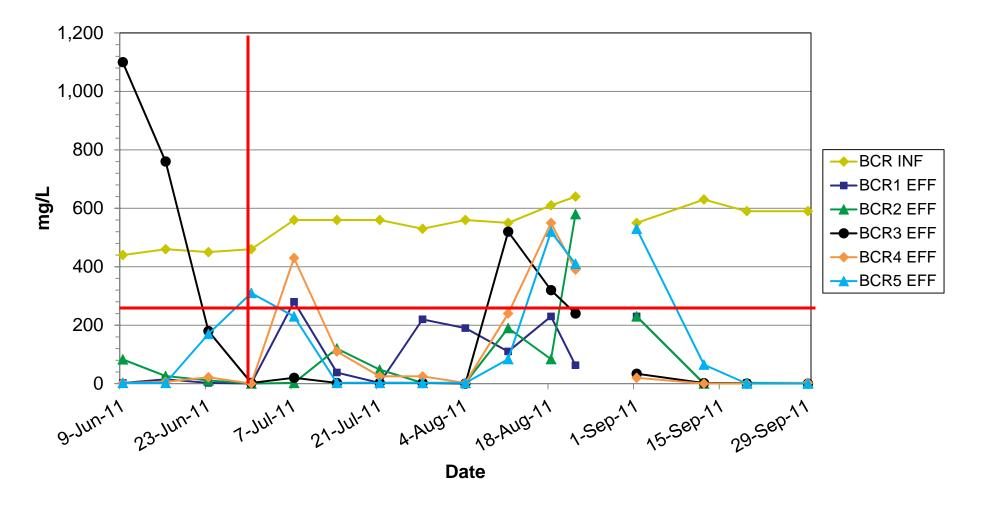
Bench Scale Results – Sulfate (full test)







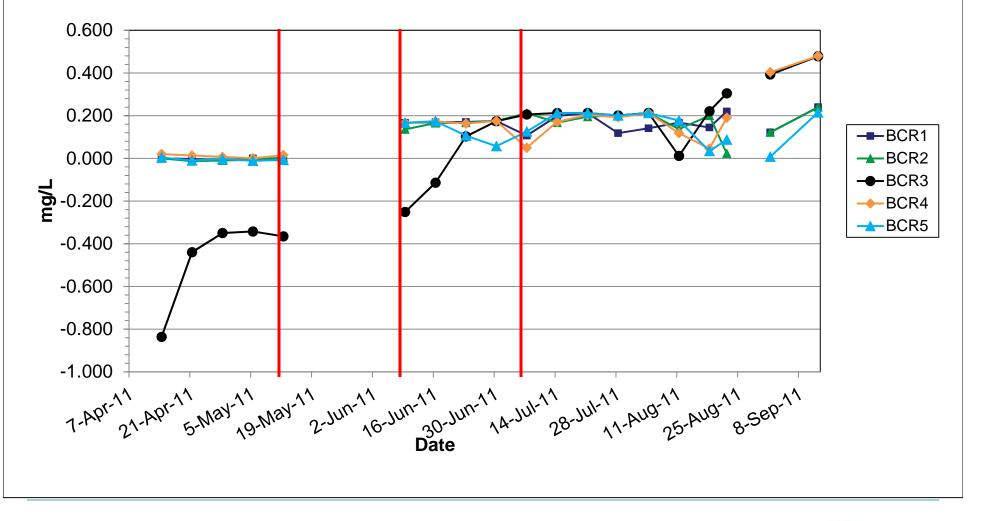
Bench Scale Results – Sulfate (steady state)







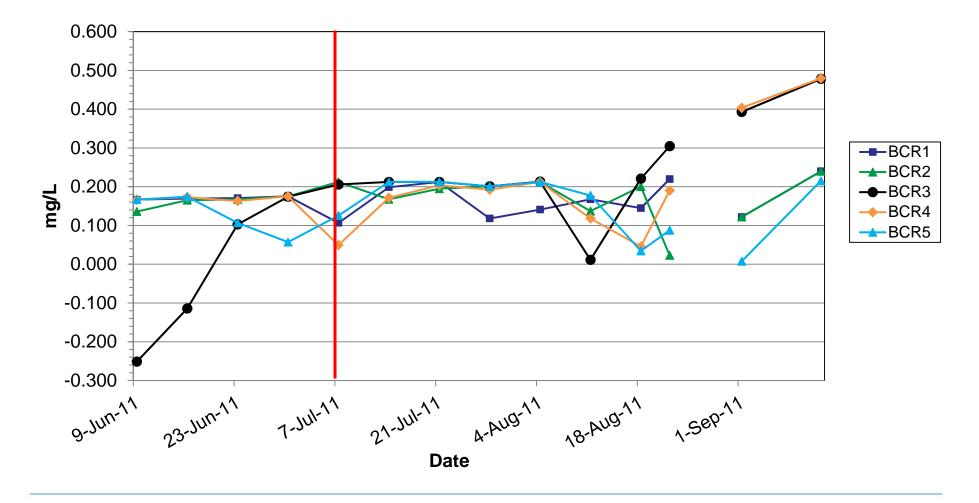
Bench Scale Results – Sulfate Reduction (full)



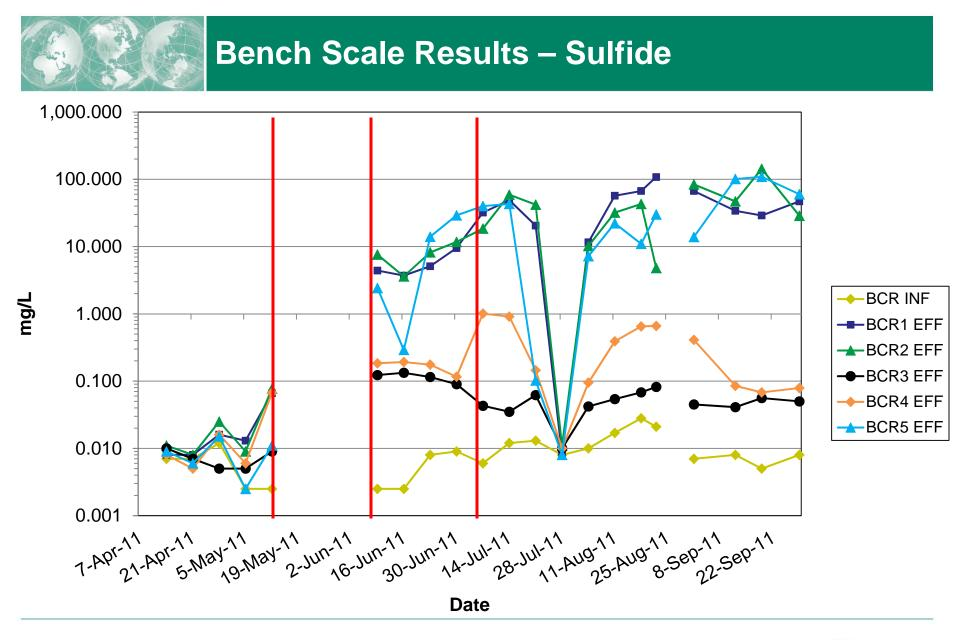




Bench Scale Results – Sulfate Reduction (steady state)



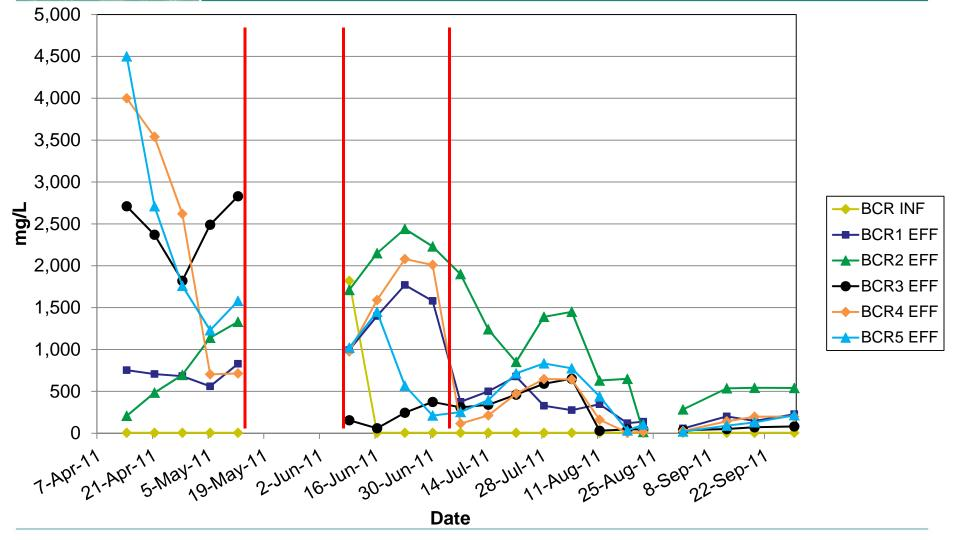








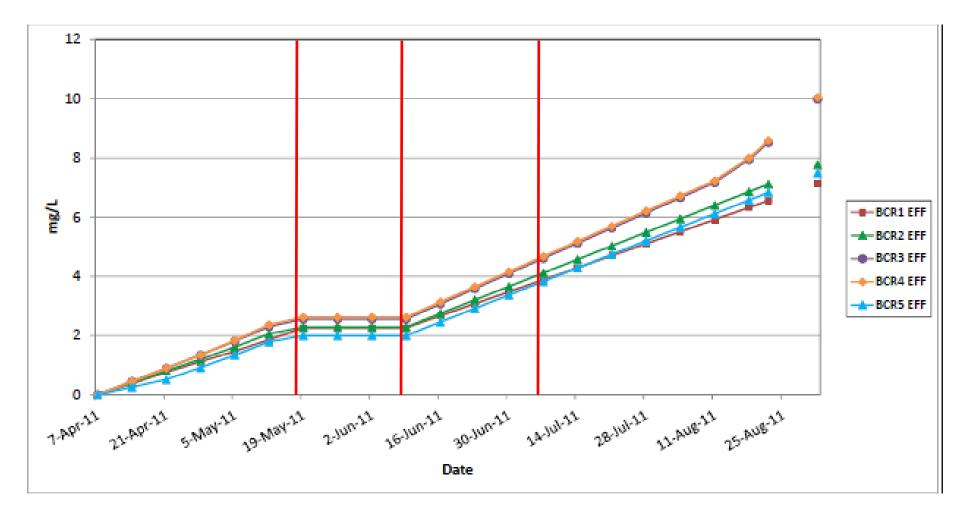
Bench Scale Results – Biochemical Oxygen Demand (BOD)



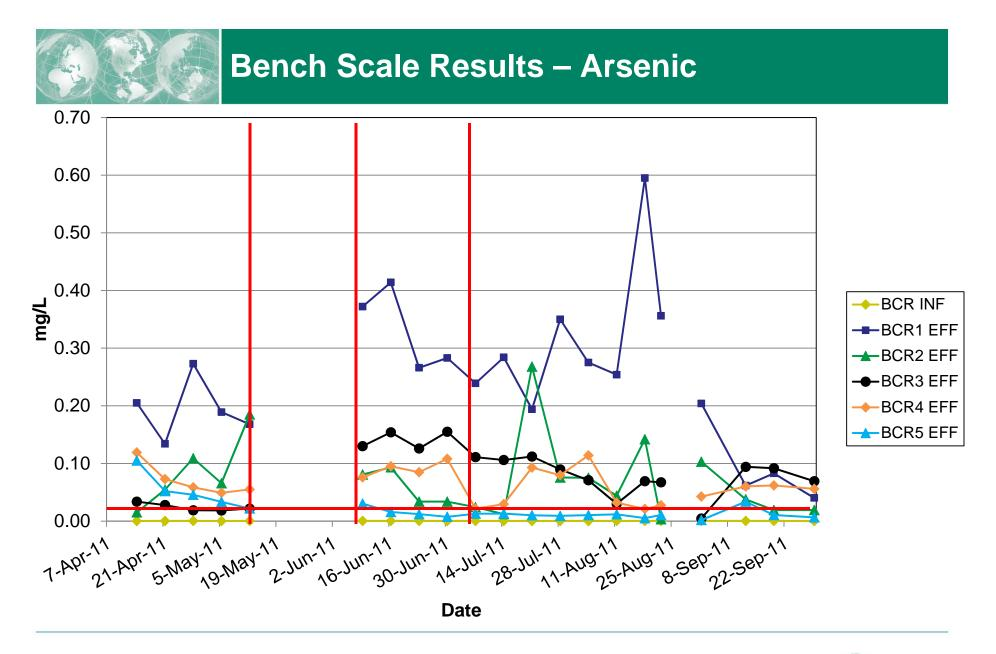




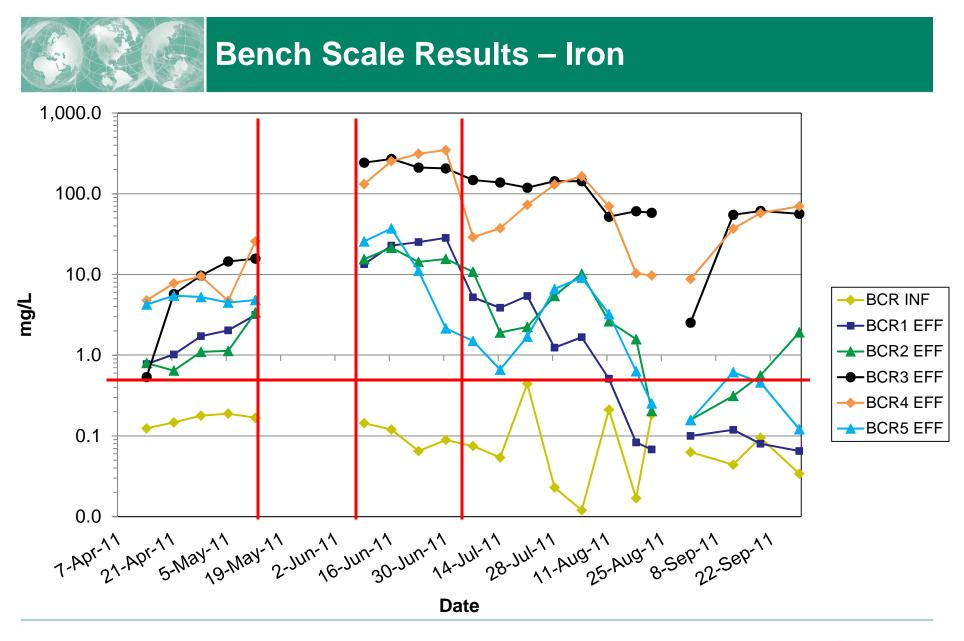
Bench Scale Results – Pore Volumes Treated



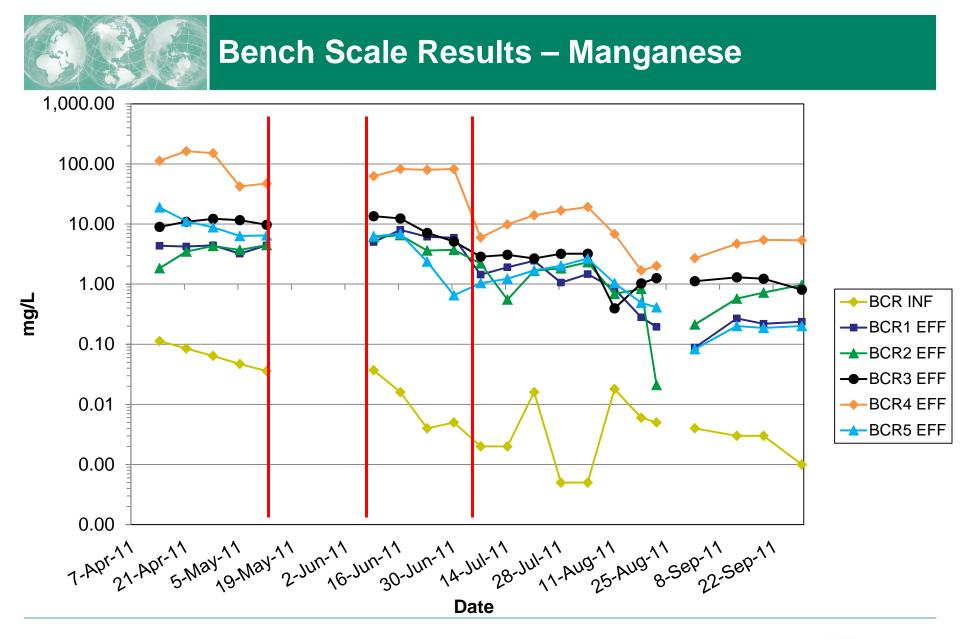
















Bench Testing Conclusions

- Each of the five BCR cells demonstrated that sulfate can be removed to the levels desired (>50% removal)
- Each of the five BCR cells demonstrated sulfate removal at the maximum possible rate (0.20 mol/m₃/day)
- When flow rate sent to BCR3 and BCR4 was doubled, sulfate removal also doubled (0.40 mol/m₃/day)
- While BCR3 and BCR4 provided acceptable sulfide sequestration in situ, iron levels dropped throughout testing, leading to concerns about iron longevity (6 months – 3 years)
- Because of a variety of nuisance parameters present in BCR effluent (BOD, TOC, arsenic, manganese, etc.), it is necessary to include an aerobic polishing step in a demonstration/full-scale system
- Arsenic and manganese levels may increase in BCR cell, another reason why an aerobic polishing step is required
- Maximum operational flexibility must be included (bypass piping)



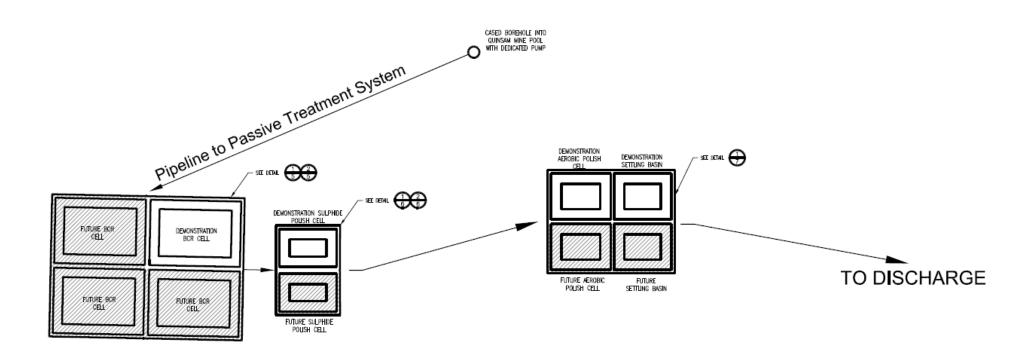
DEMONSTRATION SYSTEM DESIGN

Fall 2011





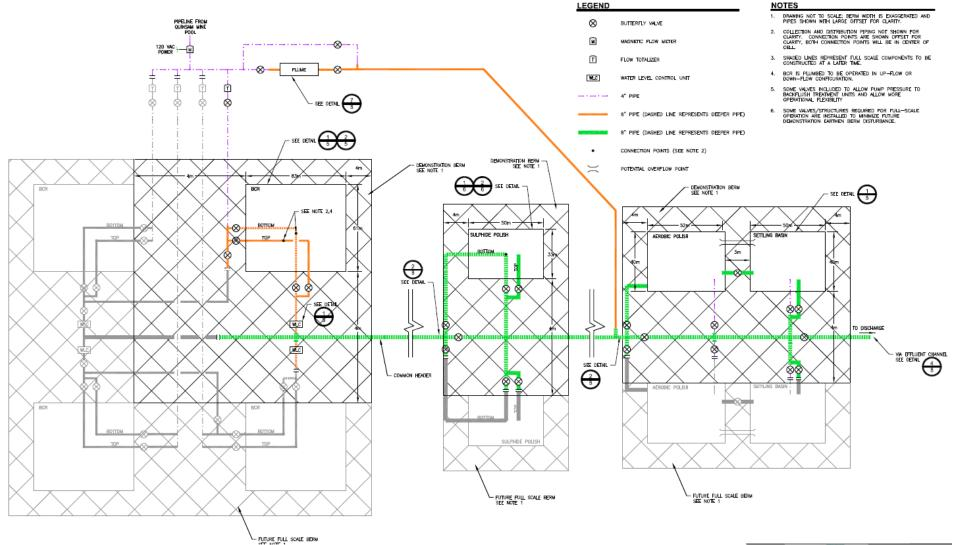
Demonstration System – Flow Schematic







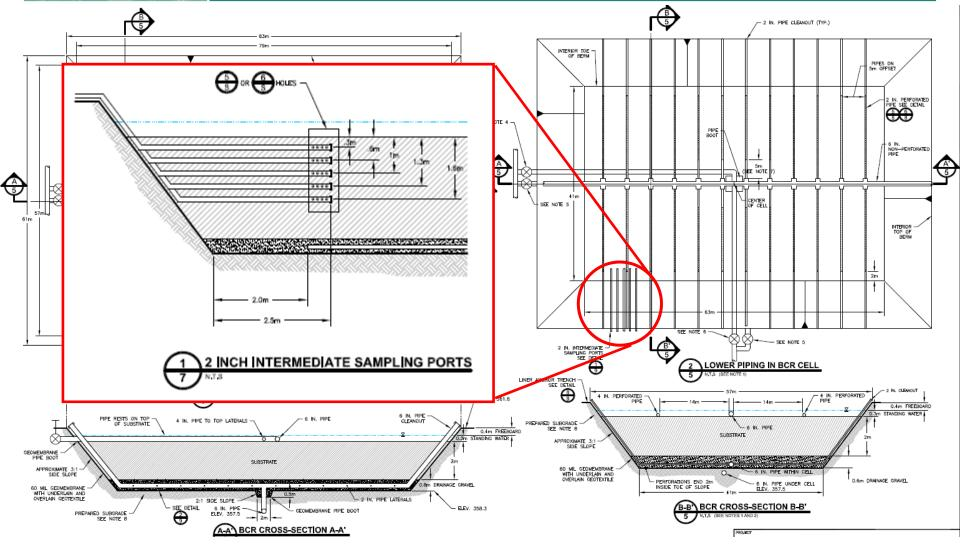
Demonstration System – General Piping Arrangement







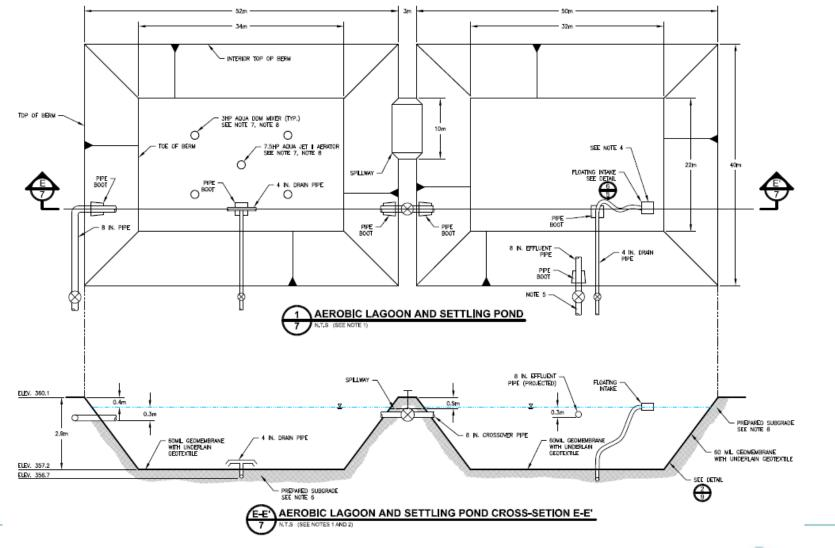
Demonstration System – BCR Cell







Demonstration System – Aerobic Polishing System



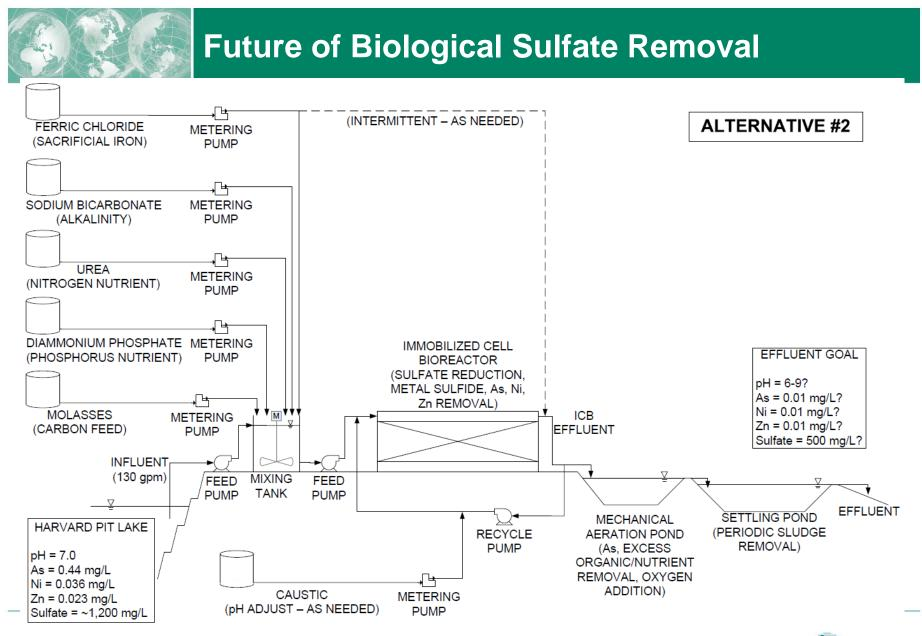




Demonstration System – Path Forward

- Construction to begin in late April, complete in June
- Incubation for two weeks during June
- Begin minimum of one year demonstration testing period
- Move forward to full-scale system (incorporating demonstration system)
- Looking into testing / developing biological sulfate reduction process:
 - Fully passive system (no pumping, passive aeration)
 - Hybrid system (minimal power and O&M requirement)
 - Fully active system (ICB fixed-film media with carbon/nutrient dosing)







THANK YOU! Co-author Jim Gusek

eblumenstein@golder.com

