Experiences with "Sponge and Pump" Tree Covers

Eric Aitchison, Ecolotree®, Inc.



Presentation outline

- Introduction to tree covers
- Case history
- Performance data
- Conclusions and path forward



Present status of tree covers in the U.S.

- > 40 evapotranspiration landfill covers
- 20 tree landfill covers?
- Our experience:
 - 13 landfills (pre-Subtitle D, Subtitle D demonstrations, construction debris, Superfund)
 - 11 non-landfill tree covers/caps







Benefits of tree covers

- Reduced construction and operation costs (30-50%)
- Can utilize temporary cover and waste materials to build the cover
- Lets the landfill "breathe" (reduce subsurface landfill gas movement offsite)
- Create wildlife habitat
- Beneficial end use/asset for community



Limitations of tree covers

- Establishment period when "sponge and pump" not at full capacity
- Landfill conditions can be tough on plants (i.e. gas, compaction, low nutrients)
- Permit in jeopardy if trees die
- Potential to leak more than prescriptive covers (regulatory barriers)




Case history: Construction debris landfill (Oregon, 1990)





Shortly after planting 7,500 hybrid poplar whips (spring 1990)















Results since 1990

- Received permit for tree cover over remainder of landfill (Oregon DEQ permit #24)
- Tree height = 50-70 feet
- Tree roots growing through entire 4-foot cover
- Soil moisture data suggests superior water management to grass-only cover
- > 30 poplar varieties planted over additional 15 acres



Lessons learned

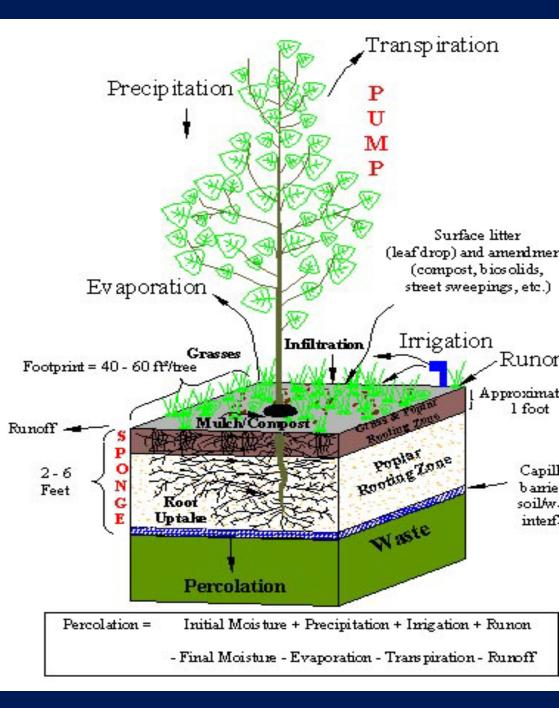
- Involve the regulator early on
- Beware of compaction(preparatory rip)
- Plant trees at lower density
- Keep the sheep out





"Sponge & pump" mechanism

Tug of war between ET and available water holding capacity (AWHC)



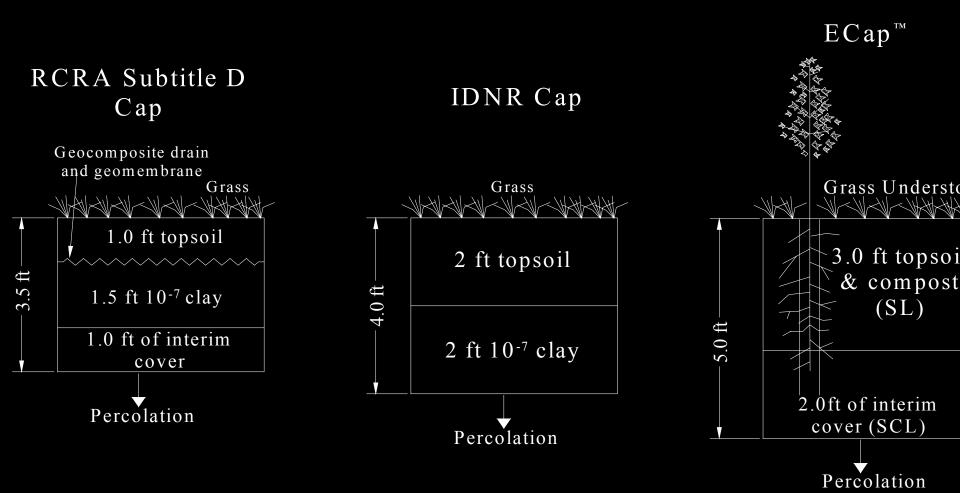


Why start with mainly pioneering trees?

- <u>Permit</u> requires getting sponge and pump functional quickly
- Hardier trees more tolerant of environmental stresses (pH, low nutrients, weeds, low oxygen)
- Many climax species (oak, hickory) need shade to get established
- Transition to the climax forest



Performance data: ACAP study at Subtitle D landfill in Iowa



¢

Freeze-thaw climate, average annual precipitation = 34 inches







ACAP study results to date for Iowa landfill

ercolation (leakage) rates and water management ficiencies between 7/1/01 – 10/18/01 and 5/4/02 - 10/21/02:

CRA cover =	0.3 inches	99%
NR cover =	1.7 inches	96%
$Cap^{TM} cover =$	3.0 inches	92%

months of data

recipitation = 39 inches



Performance data: ACAP study at landfill in southern Georgia

<u>e situation:</u>

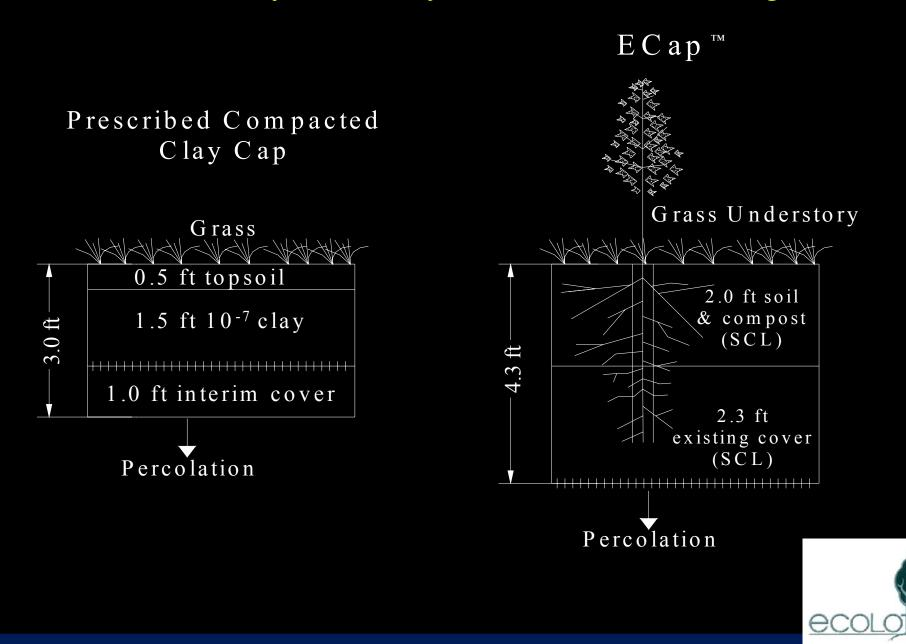
- Active Marine Corps base
- 20-acre former trench and fill disposal area
- 50 inches precipitation/year
- Cost estimate for capping and 30 years of
- O&M (Lunardini and Daniel, 2000):
- Compacted clay cover = \$10.5 million
- Tree cover = \$5.4 million
- Installed March 2000



Former disposal area



ACAP study at military base in southern Georgia



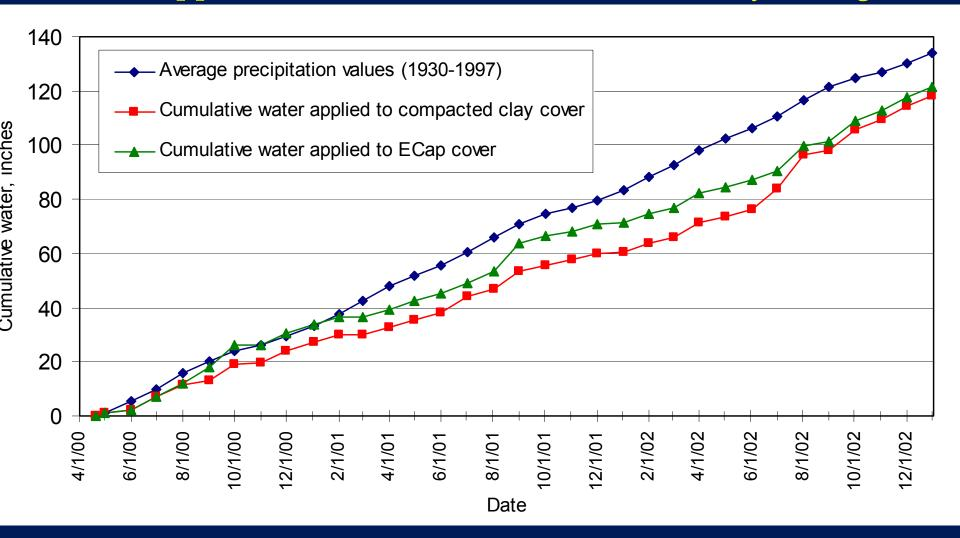
Test cells in August 2002 (2.5 years after installation)



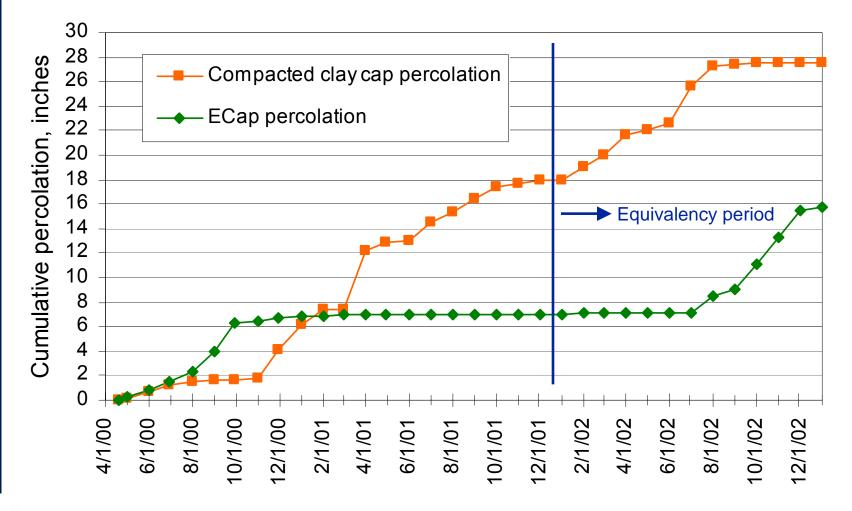




Total applied water to ACAP test cells in Albany, Georgia

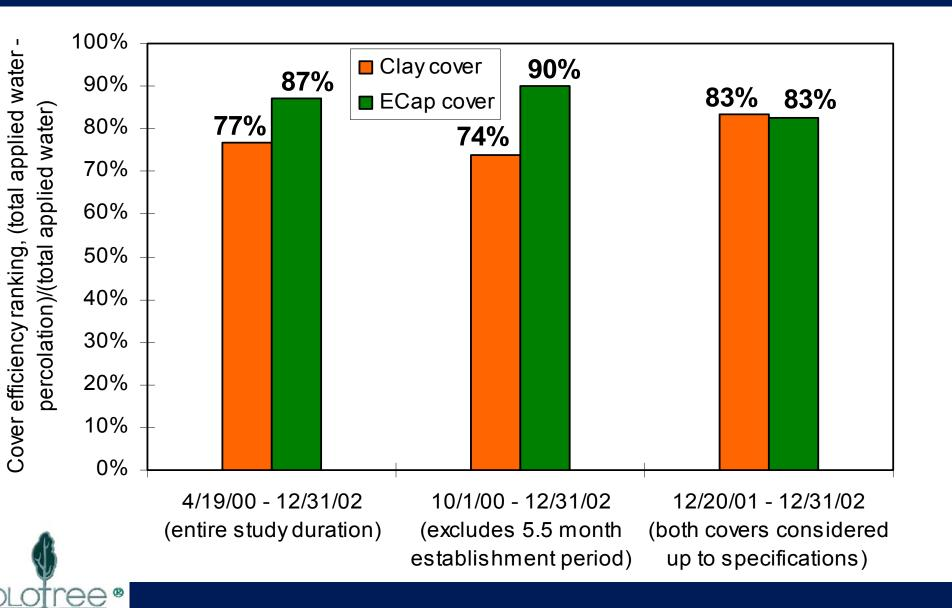


Cumulative percolation for ACAP test cells in Albany, Georgia



Date

Cover efficiency for ACAP test cells in Albany, Georgia



- "We" (owners, regulators, and consultants) have learned a lot about sponge and pump tree covers since 1990
- "We" realize that it is <u>not</u> landscaping
- Compared to 1990, more owners, regulators, and communities are open-minded to forested landfill covers
- Performance data is still coming
- US EPA regulatory changes (RD&D or other) are likely needed to take the next step

